



CHP CONSULTANTS

Celebrating 19 years of Health Physics Instrumentation and Consulting Services



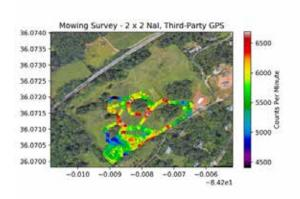


Counts.Pro upgrades your existing meter inventory to digital wireless GPS enabled ALARMING dataloggers with one or two channels to capture, record, and easily share every count measured by your team. Counts are collected and easily exported wirelessly from the FREE iOS APP in .csv files for ease of use and future compatibility. For a fraction of the price you can digitally record all your measurements today.



Watch our video!







Portal and Tool Monitors, Automatic Sample Counters, Air Samplers, Lab Equipment

Refurbished radiological instruments **now available for rent or sale at significant discounts.** If it's in stock, you save big!



Huge inventory of handheld meters and probes



Our senior consulting team can help with your projects large or small. Extensive experience in App design, D&D, Instrumental Development, Etc.

67th Annual Meeting

HEALTH PHYSICS SOCIETY

Spokane Convention Center • Spokane, WA • 17-21 July 2022

Registration Hours and Location

Exhibit Hall A, Spokane Convention Center

Sunday, 17 July

1:30 PM - 4:00 PM

Monday, 18 July

7:30 AM - 4:00 PM

Tuesday, 19 July

8:00 AM - 4:00 PM

Wednesday, 20 July

8:00 AM - 4:00 PM

Thursday, 21 July

8:00 AM - 11:00 AM

Exhibit Hours and Location

Exhibit Hall A, Spokane Convention Center

Monday, 18 July

12:00 PM - 7:00 PM

Tuesday, 19 July

9:30 AM - 5:00 PM

Wednesday, 20 July

9:30 AM - 12:00 PM

Spokane Convention Center

334 West Spokane Falls Blvd. Spokane,WA 99201 509.279.7000 www.spokanecenter.com

Table of Contents

Schedule-at-a-Glance
2022 HPS Sponsors
Board of Directors/Officers5
General Information
Companion Program 9
Committee Meetings
Important Events
Awards Luncheon
Exhibitors24
University Tables31
PEP Sunday Program32
Final Scientific Program
Monday, 18 July33
Tuesday, 19 July39
Wednesday, 20 July45
Thursday, 21 July49
AAHP Courses
Professional Enrichment Program53
Continuing Education Lectures60
Author Index62
Spokane Convention Center Floorplan 65

SCHEDULE AT-A-GLANCE

All events at the Spokane Convention Center unless otherwise noted.

Saturday, 16 July

Student Orientation

5:00 PM – 6:00 PM Davenport, Meeting Room 3

Sunday, 17 July

All PEP Courses take place at the Spokane Convention Center

PEP 1-A thru 1-C

8:00am - 10:00am PDT

PEP 2-A thru 2-C

10:30am - 12:30pm PDT

PEP 3-A thru 3-C

1:30pm - 3:30pm PDT

PEP 4-A thru 4-C

3:30pm - 5:30pm PDT

Quiz Bowl

5:00 PM – 6:30 PM Room 206 C

Student Speed Networking

3:30 PM - 5:00 PM Room 206 B

Sunday PEP Locations

PEP A = Room 201 AB PEP B = Room 201 C PEP C = Room 202 AB

KEY

MAM = Monday AM Session

MPM = Monday PM Session

TAM = Tuesday AM Session

TPM = Tuesday PM Session

WAM = Wed. AM Session

WPM = Wed. PM Session

THAM = Thurs. AM Session

THPM = Thurs. PM Session

Monday, 18 July

CEL-1 How to Remove and Replace your Cesium Irradiator

6:45 AM – 7:45 AM Centennial Ballroom B

MAM-A HPS Government Relations Program 9:30 AM – 11:15 AM Centennial Ballroom 300A

MAM-B Special Session: Data Quality

9:30 AM - 11:30 AM Centennial Ballroom 300B

MAM-C External Dosimetry

9:30 AM - 11:30 AM Centennial Ballroom 300C

MAM-D Power Reactor

9:30 AM – 11:15 AM Centennial Ballroom 300D

Exhibitor Sponsored Lunch

12:00 PM – 1:30 PM Exhibit Hall A

PEP Program 12:15 PM – 2:15 PM **M-1** Centennial Ballroom A ICRU 95: Operational Quantities for External Radiation Exposure

M-2 Centennial Ballroom B Laser Safety the Next Level

M-3 Centennial Ballroom C Integration of Health Physics into Emergency Response and Information Communication

M-4 Centennial Ballroom D Internal Dose Calculations for Nuclear Medicine Applications

MPM-A Special Session: Magnetic Field Effects & Safety for Health Physicists

2:30 PM – 5:50 PM Centennial Ballroom 300A

MPM-B Accelerator

2:30 PM – 5:55 PM Centennial Ballroom 300B

MPM-C Academic Health Physics

2:30 PM – 4:45 PM Centennial Ballroom 300C

MPM-D Risk Assessment

2:30 PM – 4:15 PM Centennial Ballroom 300D

Poster Session

6:00 PM – 7:00 PM Exhibit Hall A

Welcome Reception

5:30 PM – 7:00 PM Exhibit Hall A

Tuesday, 19 July

CEL-2 Radiation Protection of the Public

and the Environment

6:45 AM – 7:45 AM Centennial Ballroom B

TAM-A1 Dose Reconstruction

9:30 AM - 10:30 AM Centennial Ballroom 300A

TAM-A2 Radiobiology and Biological

Response

10:45 AM – 11:45 AM Centennial Ballroom 300A

TAM-B Emergency Response

9:30 AM – 11:45 AM Centennial Ballroom 300B

TAM-C Topics in Health Physics

9:30 AM - 11:00 AM Centennial Ballroom 300C

TAM-D Special Session: Use of Drones to Enhance Surveys

9:30 AM - 11:30 AM Centennial Ballroom 300D

TAM-E Special Session: Rad Air NESHAPs

9:30 AM – 11:00 AM Room 302AB

Exhibitor Sponsored Lunch

12:00 PM – 1:30 PM Exhibit Hall A

PEP Program 12:15 PM – 2:15 PM

T-1 Centennial Ballroom D

The Case Against The LNT

T-2 Room 302 AB

Performing ANSI Z136-Based Laser Hazard Calculations

T-3 Room 402 C

Design, Licensing and Commissioning of a New Nuclear Medicine Accelerator Facility

TPM-A AAHP Special Session: The System of Radiological Protection, Part 1

1:30 PM – 6:30 PM Centennial Ballroom 300A

TPM-B Special Session: Remediation of Contaminated Sites

1:30 PM – 5:30 PM Centennial Ballroom 300B

TPM-C Special Session: Challenges, Barriers, and Successes in an HP Career - From STEM to Retirement

1:30 PM - 5:30 PM Centennial Ballroom 300C

TPM-D Internal Dosimetry

2:30 PM - 5:30 PM Centennial Ballroom 300D

TPM-E Health Physics Instrumentation

2:30 PM – 5:30 PM Room 302AB

SCHEDULE AT-A-GLANCE

All events at the Spokane Convention Center unless otherwise noted.

Wednesday, 20 July

Establishing a Program to Produce Ac-225 with a Superconducting Linear Accelerator: Lessons Learned

6:45 AM - 7:45 AM Centennial Ballroom B

WAM-A Medical Health Physics

9:30 AM - 11:15 AM Centennial Ballroom 300A

WAM-B Special Session: DOE Health Studies Part 1

9:30 AM - 12:00 PM Centennial Ballroom 300B

WAM-C Special Session: The HPS Standards Organization

9:30 AM - 11:50 AM Centennial Ballroom 300C

WAM-D Decontamination and

Decommissioning

9:30 AM - 11:45 AM Centennial Ballroom 300D

HPS Awards Lunch

12:00 PM - 2:30 PM Exhibit Hall B

WPM-A AAHP Special Session: The System of Radiological Protection, Part 2

2:30 PM - 5:30 PM Centennial Ballroom 300A

WPM-B Special Session: DOE Health Studies Part 2

2:30 PM – 5:45 PM Centennial Ballroom 300B

WPM-C Environmental Monitoring

2:30 PM - 5:00 PM Centennial Ballroom 300C

WPM-D Special Session: Health Physicis Evolution in Medical Physics Enterprise 2:30 PM - 3:30 PM Centennial Ballroom 300D

Thursday, 21 July

Managing Generally Licensed Devices 6:45 AM - 7:45 AM Centennial Ballroom B

THAM-A Special Session: Workings of the Health Physics Society - A "How to" Training Session

8:00 AM - 12:00 PM Centennial Ballroom 300A

THAM-B Special Session: AIRRS Roundtable 8:00 AM - 12:00 PM Centennial Ballroom 300B

THAM-C International Collaboration Committee Special Session: How to Influence the Future of Radiological Protection 8:00 AM - 11:30 AM Centennial Ballroom 300C

PEP Program 12:15 PM - 2:15 PM TH-1 Room 302 A Radiation in Flight

TH-2 Room 302 B

Radon physics

Room 402 C TH-3

Technical Basis and Operational Experience for Clearance of Personal Property from SLAC Accelerator Facilities

THPM-A Special Session: Non-ionizing Radiation

1:30 PM - 5:50 PM Centennial Ballroom 300A

THPM-B Special Session: Radiation Safety Issues in Radiation Oncology

1:30 PM – 5:40 PM Centennial Ballroom 300B

THPM-C Special Session: Early-Career Professionals

1:30 PM - 5:30 PM Centennial Ballroom 300C

Registration Hours

Spokane Convention Center Exhibit Hall A

Sunday 1:30 PM - 4:00 PM Monday 7:30 AM - 4:00 PM Tuesday 8:00 AM - 4:00 PM Wednesday 8:00 AM - 4:00 PM Thursday 8:00 AM - 11:00 AM

Exhibit Hall Hours

Exhibit Hall A

12:00 PM - 7:00 PM Monday Tuesday 9:30 AM - 5:00 PM Wednesday 9:30 AM - 12:00 PM

Business Meetings

Monday, 18 July 2022

Accelerator Section Business Meeting 4:55 PM - 5:55 PM Centennial Ballroom 300B

Tuesday, 19 July 2022

Environmental/Radon Section Business Meeting 5:00 PM - 5:30 PM Centennial Ballroom 300B

Women in Radiation Protection Section Business Meeting

5:00 PM - 5:30 PM Centennial Ballroom 300C

AAHP Business Meeting

5:30 PM - 6:30 PM Centennial Ballroom 300A

Wednesday, 20 July 2022

Decommissioning Section Business Meeting 10:45 AM - 11:45 AM Centennial Ballroom 300D

HPS Business Meeting

5:45 PM - 6:45 PM Centennial Ballroom 300 A

Thursday, 21 July 2022

AIRRS Business Meeting

12:00 PM - 1:00 PM Centennial Ballroom B

Homeland Security Section Business Meeting 12:15 PM - 1:15 PM Centennial Ballroom C

Military Section Business Meeting

12:15 PM - 1:15 PM Centennial Ballroom A

Medical Section Business Meeting

4:20 PM - 5:20 PM Centennial Ballroom 300B

Non-Ionizing Section Business Meeting

4:35 PM - 5:35 PM Centennial Ballroom 300A

Early Career Section Business Meeting

5:00 PM - 5:30 PM Centennial Ballroom 300C

NOTE FOR CHPs

The American Academy of Health Physics has approved the following meeting-related activities for continuing education credits for CHPs:

- Meeting attendance is granted 1 CEC per contact hour, excluding meals and business
- AAHP 8-hour courses are granted 16 CECs each;
- HPS 2-hour PEP courses are granted 4 CECs each;
- HPS 1-hour CELs are granted 2 CECs each.

THANK YOU TO OUR 2022 HPS SPONSORS

PLATINUM





GOLD







SILVER













BRONZE





BOARD OF DIRECTORS/OFFICERS

Officers

President (2023) - John Cardarelli Secretary (2023) - Nicole Martinez Treasurer (2022) - Ali Simpkins Treasurer-elect (2022) - Kendall Berry Executive Director - Brett Burk

Board of Directors

Kathryn Higley
Jama D. VanHorne-Sealy
Latha Vasudevan
Tim Taulbee
Mike Boyd
Adela Salame-Alfie
Elisabeth Brackett
Tim Kirkham
Shaheen Dewji
Angela Leek

Advisory Panel to the Board

Web Operations Editor in Chief - Barbara Hamrick
Ask the Experts Editor - Emily Caffrey
Journal Editor in Chief - Brant Ulsh

Federal Agency Liaison, Operational Radiation Safety Editor in Chief, Web Ops Technical Editor - Craig A. Little

Health Physics Journal Managing Editor and Special Publications Editor - Mary Gene Ryan

Congressional Liaison - David Connolly

Parliamentarian/Rules Chair - Jan Braun

Program Committee Chair - Chris Shaw

Student Support Committee Chair - Dawn Mongomery

NRRPT Representative - Robert Wills

Strategic Planning Advisor - Mike Lewandowski

Marketing Advisor - Steve King

Local Arrangements Committee

Gene Carbaugh – Co-chair Sean Murphy – Co-chair Cheryl Antonio Nancy Kirner Michelle Kovach George Tabatadze

Spokane Task Force

Program Committee Chair: Chris Shaw Task Force Chair: Deirdre Elder Rick Adams Emily Caffrey

> Joshua Hayes Bill Hinchcliffe

Tim Kirkham

Megan Lobaugh

Rachel Nichols

Charles Wilson

What's New From LUDLUM MEASUREMENTS, INC.



Model 3003Multi-Detector
Ratemeter



Model HBP-29Body Contamination
Monitor



Model 26SIntegrated Scintillator
Frisker



D6000M
Six Detector
Low Background Alpha-Beta
Manual Sample Counter



D2000ATwo Detector
Low Background Alpha-Beta
Automatic Sample Counter

67th Annual Meeting

HEALTH PHYSICS SOCIETY

Spokane Convention Center • Spokane, WA • 17-21 July 2022

Welcome

The Columbia Chapter of the Health Physics Society welcomes you to Spokane and the 67th Annual Meeting of the HPS. Spokane is a gem of the Inland Northwest with something for everyone close by to our conference activities. Riverfront Park provides beautiful walks, breathtaking waterfalls (including the largest urban waterfall in the country), sculptures, and activities for children of all ages. There are over 100 eating and drinking establishments within easy walking distance, and shopping abounds in the heart of downtown Spokane. A short ride can take you to museums and the gardens of Manitou Park. Check out the link www.visitspokane.com to find more to do. Take time to enjoy the beautiful and relaxing surroundings of this meeting.

PEP/CEL Ready Room

The PEP/CEL Ready Room will be combined with the Speaker Ready Room in Room 303 AB in the Spokane Convention Center from Sunday-Thursday.

Speaker Information

Technical Sessions Speaker Instructions

You are allotted a total of 12 minutes of speaking time unless you have been notified otherwise.

The Speaker Ready Room (Room 303 AB) will be open Sunday from 2:00 PM – 5:00 PM, Monday through Wednesday from 7:30 AM – 5:00 PM, and Thursday 7:30 AM – 10:00 AM. You must check in at the Speaker Ready Room (even if you have already submitted your presentation) no later than the following times:

Presentation Time	Check-In Deadlin
Monday AM-PM	5:00 PM Sunday
Tuesday AM-PM	5:00 PM Monday
Wednesday AM-PM	5:00 PM Tuesday
Thursday AM	5:00 PM Wednesday

Please report to your session room 10 minutes prior to the session start to let your session chair(s) know that you are there.

Posters in Exhibit Hall A must be put up for display between 10:00 AM and 12:00 PM on Monday and removed on Wednesday by 11:00 AM.

SAVE THE DATE

HPS 68th Annual Meeting

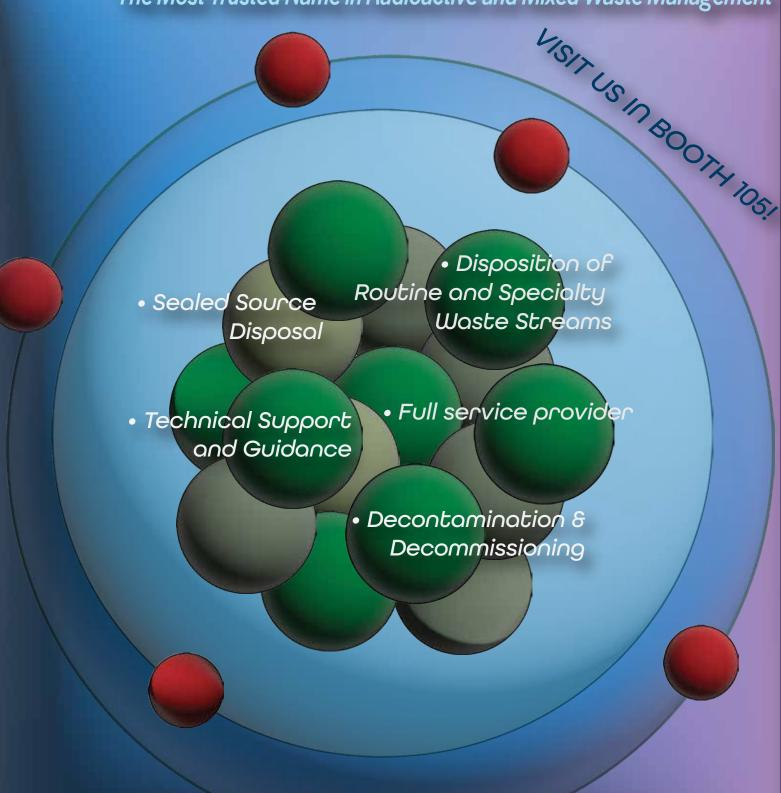
23-27 July 2023 • Gaylord National Harbor

2024 IRPA 16th International Congress

7-11 July 2024 • Rosen Shingle Creek, Florida

BIONOMICS INC.

The Most Trusted Name in Radioactive and Mixed Waste Management



INFO@BIONOMICS-INC.COM
Certified Woman-Owned Small Business

Bionomics-Inc.com P: (865) 220-8501

COMPANION PROGRAM

Information for Registered Companions

Companion Registration cost is \$130 and includes the Welcome Reception, Monday-Thursday breakfast buffet at The Davenport Grand, and lunch and breaks in the Exhibition Hall. There will not be a separate Hospitality Room, however the Local Arrangements Committee staff will be happy to answer your questions or assist in finding the answer.

Monday, 18 July

Welcome Reception

5:30 PM – 7:00 PM, Exhibit Hall A, Spokane Convention Center

Come see old friends and make new ones! Enjoy hors d'oeuvres with a cash bar, 5:30 PM – 7:00 PM.

Monday, 18 July

Welcome to Spokane Companion Orientation

Spokane Representative – 9:00 AM - 10:00 AM, The Davenport Grand, Meeting Room 5

The city orientation takes place Monday, 18 July from 9:00 AM to 10:00 AM. A representative from Spokane will be on hand to describe some of the many opportunities, provide maps, and answer questions.

Monday, 18 - Thursday, 21 July

Companion Breakfast

6:30 AM - 10:30 AM, The Davenport Grand

Companion Registration includes Monday – Thursday breakfast buffet at The Davenport Grand, 6:30 AM – 10:30 AM. A delicious buffet awaits you including made-to-order omelets, scrambled eggs, breakfast meats (sausage and bacon), French toast, pancakes, hot oatmeal, assorted pastries, fresh fruits, juice, coffee, and tea.

Registered companions are welcome to come to the lunch and breaks in Exhibit Hall A.

Does your radiation safety program need an upgrade?

Upgrade to Odyssey, a cloud-based, mobile software solution for the modern RSO.

Odyssey modernizes the administration of radiation safety programs. It reduces program management costs, increases productivity, and streamlines workflow processes for more efficient management. The software is made up of 12 modules:

- Personnel Dosimetry
- Machine Management
- Inventory Tracking
- Training
- Forms
- Reports

- Permits
- Document Library
- Canvas
- Incident Management
- Equipment Catalog
- Waste Management

VISIT US AT BOOTH #107 IN THE EXHIBIT AREA

We'd love to chat about how our software, regulatory, diagnostic physics, and personnel dosimetry management services can assist your radiation safety program.







Committee/Business Meetings

Meetings take place at the Spokane Convention Center unless otherwise noted.

Saturday, 16 July 2022

Finance & Executive Commmittee Meeting

7:30 AM – 4:00 PM Davenport, Meeting Room 11

NRRPT Meeting

8:00 AM – 4:00 PM Davenport, Terrace Room West

Student Orientation

5:00 PM – 6:00 PM Davenport, Meeting Room 3

Sunday, 17 July 2022

NRRPT

8:00 AM – 4:00 PM Davenport, Terrace Room West

HPS Board of Directors

8:30 AM – 5:00 PM Room 207

HPS Science Support Committee

12:30 PM – 5:00 PM Room 202 C

Science Teachers Worskhop

12:30 PM - 5:00 PM Room 206 A

Student Speed Networking

3:30 PM – 5:00 PM Room 206 B

Quiz Bowl

5:00 PM – 6:30 PM Room 206 C

Monday, 18 July 2022

Elda Anderson Breakfast

6:45 AM – 8:00 AM Davenport, Meeting Room 4

NRRPT Meeting

8:00 AM – 4:00 PM Davenport, Terrace Room West

Intersociety Relations Committee

9:00 AM – 10:00 AM Room 401 A

Academic Education Committee

12:00 PM – 1:00 PM Room 401 A

Tuesday, 19 July 2022

NRRPT Meeting

8:00 AM – 4:00 PM Davenport, Terrace Room West

Health Physics Publications Team Meeting

8:30 AM – 10:00 AM Room 401 A

ANSI/HPS N13.45 Working Group

9:00 AM – 12:30 PM Room 401 C

Government Relations Committee

12:30 PM – 2:00 PM Room 401 B

Public Information Committee

3:00 PM – 4:00 PM Room 401 B

AAHP Business Meeting

5:30 PM – 6:30 PM Centennial Ballroom 300A

CSU Reception

5:30 PM – 7:30 PM Davenport, Meeting Room 1

Purdue Reception

5:30 PM – 7:30 PM Davenport, Terrace Room West

Wednesday, 20 July 2022

Membership Committee

10:00 AM – 12:00 PM Room 401 A

President Meeting with BOD Designates

10:00 AM – 5:00 PM Room 301

Awards Lunch

12:00 PM – 2:30 PM Exhibit Hall B

Health Physics Society Standards Committee

12:30 PM – 2:30 PM Room 401 B

Student Support Committee

2:30 PM – 3:30 PM Room 401 A

HPS Business Meeting

5:45 PM – 6:45 PM Centennial Ballroom 300 A

Thursday, 21 July 2022

HPS Executive/Finance Committee Meeting

10:00 AM – 11:30 AM Room 301

HPS Board of Directors Meeting

11:30 AM – 2:30 PM Room 301

AIRRS Business Meeting

12:00 PM – 1:00 PM Centennial Ballroom B

Program Committee Meeting

12:00 PM – 1:30 PM Room 401 A

Homeland Security Section Business Meeting

12:15 PM – 1:15 PM Centennial Ballroom C

Military Section Business Meeting

12:15 PM – 1:15 PM Centennial Ballroom A

HPS Awards Luncheon

Wednesday, 20 July • 12:00 PM – 2:30 PM Spokane Convention Center, Exhibit Hall B

Join us Wednesday, 20 July, for the HPS Awards Program. We look forward to seeing you by 12:30 PM for the presentation at the Spokane Convention Center. There will be a buffet lunch provided that begins at 12:00 PM.

The HPS program committee has applied to CAMPEP for MPCEC credits for appropriate sessions.

Please contact Sandy Konerth, <u>SKonerth@versantphysics.com</u> for more information.

Sunday-Thursday

PEPs, CELs, Committee Meetings, Exhibits, and Sessions (all events) take place at the Spokane Convention Center.

Speaker Ready Room

Spokane Convention Center • Room 303 AB

Sunday: 2:00 PM – 5:00 PM Monday-Wednesday: 7:30 AM – 5:00 PM Thursday: 7:30 AM – 10:00 AM

You must check in at the Ready Room (even if you have already submitted your presentation).

Note For CHPs

The American Academy of Health Physics has approved the following meeting-related activities for continuing education credits for CHPs:

- Meeting attendance is granted 1 CEC per contact hour, excluding meals and business meetings;
- AAHP 8-hour courses are granted 16 CECs each;
- HPS 2-hour PEP courses are granted 4 CECs each;
- HPS 1-hour CELs are granted 2 CECs each.

Student Events

Student Orientation

Saturday, 16 July, 5:00 PM – 6:00 PM Davenport, Meeting Room 3

Quiz Bowl

Sunday, 17 July, 5:00 PM – 6:30 PM Room 206 C

Speed Networking Event/ Mentor Reception

Sunday, 17 July, 3:30 PM – 5:00 PM Room 206 B

Exhibitor Luncheons

Monday, 18 July, 12:00 PM Tuesday, 19 July, 12:00 PM Exhibit Hall A

Welcome Reception

Monday, 5:30 PM – 7:00 PM Exhibit Hall A

HPS Awards Lunch

Wednesday, 20 July, 12:00 PM – 2:30 PM Exhibit Hall B

IMPORTANT EVENTS

Quiz Bowl

You and your friends can test your knowledge against other HPS members (members are encouraged to group with students and young professionals). Join in on the fun Sunday, 17 July, 5:00 PM–6:30 PM, at the Spokane Convention Center, Room 206 C.

Student Mentor Speed Networking

This event will serve as a way for students and early career health physicists to meet potential mentors within the society who can help guide their growing career with industry/academia recommendations and suggestions. Join in on Sunday, 17 July, 3:30 PM – 5:00 PM, at the Spokane Convention Center, Room 206 B.

Welcome Reception

The Welcome Reception this year will be held on Monday, 18 July from 5:30 PM – 7:00 PM in Exhibit Hall A. Join fellow attendees for a time to socialize and renew old acquaintances. A cash bar will be available with appetizers.

HPS's 'Ask-the-Expert' Social

Calling all Ask-The-Experts topic editors, experts, and contributors! Join the team for a social night out on Wednesday, July 20 at 5:30pm at Brick West Brewing, 1318 W 1st Ave, Spokane, WA 99201

Exhibits

Free Lunch! Free Lunch! – 12:00 PM, Monday, 18 July and Tuesday, 19 July. All registered attendees are invited to attend a complimentary lunch in Exhibit Hall A.

Breaks Monday Afternoon-Wednesday Morning – Featuring morning continental breakfasts and afternoon refreshments such as fruit, ice cream, and cookies. Be sure to stop by and visit with the exhibitors while enjoying your refreshments!

Sessions and Course Locations

Sunday PEPs are in the Spokane Convention Center; PEPs, CELs, and all sessions Monday through Thursday will take place at the Spokane Convention Center.

AAHP and ABHP Awards Luncheon

Spokane Convention Center, Ballroom 111 C Tuesday, 19 July • 12:00 PM – 2:00 PM

HPS Awards Lunch

Join us Wednesday, 20 July, for the HPS Awards Program. We look forward to seeing you by 12:30 PM for the presentation at the Spokane Convention Center. There will be a buffet lunch provided that begins at 12:00 PM.

Again this YEAR!

PEP Courses will have presentations posted online for those who have signed up for them prior to the meeting. There will be <u>no</u> hard copy handouts.

See page 52 for course information.

Things to Remember!

All speakers are required to check in at the Speaker Ready Room (Room 303 AB) in the Spokane Convention Center, at least one day prior to their assigned presentation.

ENVIRONMENTAL PRODUCTS COMPANY, INC.

Air Sampling & Radiation Monitoring Equipment, Systems & Accessories



Outdoor Ambient Air Samplers & Shelters

Custom Product & System Design

TEDA Impregnated Carbon Cartridges

Silver Zeolite Cartridges

Open Faced, Combination)

• Filter Holders (In-Line,

HPS AWARDS LUNCHEON

Wednesday, 20 July • Spokane Convention Center, Exhibit Hall B 12:00 PM – 2:30 PM – Awards Luncheon

Awards

Introduction by John Cardarelli II, President Presented by Eric Goldin, Awards Committee Chair

Recognition of 50 Year Members

Recognition of Student Fellowship & Scholarship Recipients

Recognition of Student Travel Grant Recipients

Announcement of Health Physics-Related Awards

Student Science Award

Fellow of the Health Physics Society Awards and Certificate Presentations

Geoffrey G. Eichholz Outstanding Science Teacher
Award

Distinguished Scientific Achievement Award

Elda E. Anderson Award

Adjournment

2022 HPS 50 Year Members

John F. Agnew

Jerry D. Allison

Caridad Borras

Howard W. Dickson

Richard L. Doty

Michael P. Grissom

John Handloser, Jr.

Paul W. Harvey

Elizabeth P. Katsikis

Sheila I. Kronenberger

Linda L. Morris

Francis M. Roddy

Mike Singh

Henry B. Spitz

Orhan Suleiman

John E. Till

Student Fellowships

We appreciate the sponsors and recognize the merits of the students in the following fellowships that provide important financial support to students in our health physics teaching programs:

Health Physics Society Fellowships

Robert Dawson, University of Florida Sean Domal, University of Florida

Robert Gardner Memorial Fellowship

Ryan Tan, University of Tennessee

Robert S. Landauer, Sr., Memorial Fellowship

Andrew Rosenstrom, Georgia Institue of Technology

Richard J. Burk, Jr., Fellowship

Sarah Donaher, Clemson University

J. Newell Stannard Memorial Fellowship

Julian Newmyer, University of Tennessee

Dade W. Moeller Scholarship

Ethan Asano, Texas A&M

F. Ward Whicker Scholarship

Yuiko Chino, Colorado State University









Service provider of gamma and x-ray self-shielded irradiators.



Radium ClearView Radiation Shielding

The Next Generation Transparent Shielding









Radiation shields that provide protection from alpha, beta, gamma and neutron radiation.

See-through shields for Theranostics, Nuclear Medicine, Radwaste Disposal, Nuclear Plants, Radioisotope production, etc.

Stop by Booth #125 to learn more!

Sales@RadiumInc.com | 540-942-5734, ext. 7113 | RadiumInc.com

HPS AWARDS LUNCHEON

Student Travel Grant Recipients

These grants enable health physics students to attend and participate in our annual meeting. Additional support was received from the Medical Health Physics Section.

Vanessa Adriatico

Oregon State University

Johnson Aina

Idaho State University

Mashael Almowallad

Illinois Institute of Technology

Eric Ofosu Asare

University of Ghana-School of Nuclear and Allied Sciences

Ignacio Bartol

Georgia Institute of Technology

Yuiko Chino

ERHS, Colorado State University

Long Kiu Chung

Stanford University

Christopher Davis

University of Michigan

Jeremiah Edwards

University of Alabama at Birmingham

Philip Gyan

KEPCO International Nuclear Graduate School

Jordan Hillis

Texas A&M University

Jarriah Hooker

Alcorn State University

De'Marcus Jackson

Alcorn state University

Matthew Jalbert

Worcester Polytechninc Institute

Chukwuka James

Alcorn State University

Elif Kara

Ludwig Maximilian University of Munich / Helmholtz

Zentrum Münch

Andrew Kent

University of Michigan

Ryan Kim

University of Michigan

Philippe Laporte

Université de Montréal

Heechan Lee

Georgia Institute of Technology

Matthew Louis

Georgia Institute of Technology

Anna Manfredo

Illinois Institute of Technology

Dmitri Margot

Georgia Institute of Technology

Emmanuel Mate-Kole

Georgia Institute of Technology

Jordan Noey

University of Michigan

April Parks

University of Massachusetts Lowell

Paul Pierson

Columbia Basin College

Michael Robinson

University of Michigan

Abdullahi Shittu

King Abdulaziz University

Felicia Shoulders

Alcorn State University

Jonas Smith

Clemson University

Colin Stewart

University of Michigan

Colett Treas

Bloomsburg University of Pennsylvania

Bryanna Wattier

Clemson University

Raquema Williams

University of Alabama at Birmingham



Premium Calibration Standards





RadQual is the exclusive distributor for LEA throughout the United States and Canada. LEA's calibration and reference sources are measured according to ISO 17025:2017 under COFRAC accreditation, which provides the same traceability to SI as the National Institute of Standards and Technology (NIST).

www.radqual.com 208.524.5300

Booth 215



Spectral Labs Incorporated

15920 Bernardo Center Dr. San Diego, CA 92127 (858) 207-3727

www.spectrallabs.com





- Multi discipline engineering
- Instrumentation design
- Military testing and qualification
- Learning Management System (LMS) integration
- Threats and detection instruments computer simula-

Product Development and Manufacturing

Immersive Computer Based Training (CBT)



Video game style training development

SpectralLabs

HPS AWARDS LUNCHEON

Related Awards

American Academy of Health Physics

William A. McAdams Outstanding Service Award

Presented annually to individuals who have made long-term and significant contributions to the certification process and have elevated professionalism in health physics.

Wei-Hsung Wang, Ph.D., CHP, CSP, CLSO, FHPS

Joyce P. Davis Memorial Award

Presented in recognition of exemplary service as a role model in upholding the ethical and professional standards of the Academy.

Dr. Samuel Baker, CHP

Nancy K. Johnson National Service Award

Presented to individuals who have provided exceptional service to the Academy during the immediate Past President's term of office..

James P. Nunn, MS, CHP, DABR

Accelerator Section Awards

H. Wade Patterson Memorial Award

Established in 2003, the H. Wade Patterson Memorial Award recognizes outstanding student presentations on accelerator health physics at the annual meeting. The winner receives a check and plaque.

Lutz Moritz Memorial Award

Established in 2009, the Lutz Moritz Memorial Award recognizes outstanding student presentations on accelerator health physics at the Annual Meeting. The winner receives a check and plaque.

Academic, Industrial, and Research Radiation Safety (AIRRS) Section Award

Outstanding Radiation Safety Program Award

Established in 2022, this brand new award acknowledges an exceptional Radiation Safety Program in an academic, industrial or research institution that uses radioactive materials or radiation producing devices. The winning organization receives a Plaque and the representative from the organization receives a complimentary registration at the annual meeting. This award will be presented at the AIRRS section business meeting.

University of Massachusetts Lowell (UML) Radiation Safety Office

Homeland Security Section Award

The Health Physics Society Homeland Security Section honors those who exemplfiy outstanding service and dedication to the HSS.

Daniel J. Blumenthal

Military Health Physics Section Awards

Superior Civilian Service Award

Established in 2014, the Superior Civilian Service Award recognizes a person who has distinguished himself or herself in service to our Country over a long career as a civilian military health physicist

and is presented at the Annual Meeting. The winner receives a plaque.

Michael "Mike" R. Call Brian B. Hearty

Young Military Health Physicist of the Year Award

Established in 2014, the Young Military Health Physicist of the Year Award recognizes a young military health physicist for excellence in (1) research or development, (2) discovery or invention, (3) devotion to military health physics, and/or (4) significant contributions to the profession of military health physics and is presented at the annual meeting. The winner receives a plaque and a one-year membership in the Health Physics Society.

Kristina D. Yepez

Non-Ionizing Radiation Section Service Award

Established in 2018, this award is designed to acknowledge outstanding contributions to the science and technology of non-ionizing radiation safety. The recipient of the award is recognized for accomplishments of fundamental importance to the practice, acceptance, and advancement of Non-Ionizing Radiation Protection

RadSolver[™] Radioisotope Identification Device



- Priced to compete with standard Nal RIIDs
- Unambiguous and fast identification in heavily shielded and complex SNM masking scenarios
- State of the art ScintiClear detector free of contamination by La-138 and other interfering nuclides

AT6101CE Backpack-based Radiation Detector



- ANSI N42.53-2013 compliant
- Energy resolution: 3.2% for 662 keV
- Automatic simultaneous gamma and neutron radiation detection with radionuclide identification
- 21" x 13" x 8.5" / 17.6 lbs530 x 330 x 210 mm / 8 kg

AT2329 Radiation Portal Monitor



- ANSI N42.35 compliant
- High sensitivity gamma and neutron detection
- Categorization of radiation sources into natural and artificial
- Designed for severe operating conditions
- Backup power source for continuous operation for up to 6 hours



Ionizing radiations detectors and instruments

6 Huron Dr. Suite 1B Natick, MA 01760 | +1 (508) 653-7100 www.zievert.com | sales@zievert.com



HPS AWARDS LUNCHEON

Student Science Award

This award recognizes outstanding contributions by students in grades 6–12 to the understanding of the applications of radiation and its impact on the environment and health. Nominations for this award can be made by any full member of the Society or by a chapter. This award is presented at a meeting of the nominating chapter or a chapter near the awardee's residence.

Devarshi Dalal

Use of Artificial Intelligence for Obtaining Optimal Wrist X-Rays

Fellows

To honor senior members of the Society who have made significant administrative, educational, or scientific contributions to the profession of health physics.

2022 Fellows

Keith Eckerman Philip C. Fulmer John Keklak David Medich

Geoffrey G. Eichholz Outstanding Science Teacher Award

To honor teachers who have made significant contributions to educating students in topics related to the field of radiation safety. Award consists of an Associate Membership.

Huitzilin Ortiz

Distinguished Scientific Achievement Award

This award is designed to acknowledge outstanding contributions to the science and technology of radiation safety. The recipient of the award is recognized for accomplishments of fundamental importance to the practice, acceptance, and advancement of the profession of health physics. It is awarded in memory of those scientists who contributed in an outstanding way to the development of scientific knowledge for the protection of man and his environment. (Prior to 1984 this was called the Distinguished Achievement Award.)

Harold L. Beck

Award consists of a plaque and life membership in the Society

Elda E. Anderson Award

This award is presented to a young member of the Health Physics Society to recognize excellence in:

- 1. Research or development
- 2. Discovery or invention
- 3. Devotion to health physics, and
- 4. Significant contributions to the profession of health physics

Sara Dumit

Award consists of a certificate and a \$1,000 check



HPS Speed Networking

Join the HPS Student Support Committee for the third annual Speed Networking Event and Mentor Reception! After the resounding success of the first Speed Networking Event in 2019, the HPS Student Support Committee is excited to once again host the dynamic and engaging event aimed at allowing students and early career professionals to connect with more experienced individuals within the Health Physics Society in a fun and relaxed atmosphere (with snacks, of course). Everyone is welcome, we need all of you to make this event a success!

HPS Quiz Bowl

This year, the Speed Networking event will be directly followed by the HPS Annual Quiz Bowl. The Quiz Bowl is a great chance to exercise your Health Physics muscles! Students and young professionals, meaning those yet to become a CHP, are encouraged to participate and everyone is welcome to come cheer on the participants! The questions will range from "you should know this" to advanced, with some fun trivia mixed in. You can sign up as a team of 3 or 4 or sign up individually to be teamed up during the event!

Events sponsored by the HPS Student Support Committee

Speed Networking

Sunday, 17 July 2022 3:30 – 4:45 PM

Convention Center Room 206 B

Quiz Bowl

Sunday, 17 July 2022 5:00 – 6:30 pm

Convention Center Room 206 C

For more information contact:

Dawn Montgomery (Speed Networking) damontg@clemson.edu

-or-

Norbert Hugger
(Quiz Bowl)
HPSQuizBowl@gmail.com



2022 EXHIBIT HALL FLOOR PLAN

Exhibit Hall A



View the latest floorplan and company profiles on your phone or tablet.

Scan the QR Code or visit hps2022.expofp.com.

Exhibit Hall Hours

Monday, July 18 12:00 PM – 7:00 PM

Tuesday, July 19 9:30 AM – 5:00 PM

Wednesday, July 20 9:30 AM – 12:00 PM

Breaks

Tuesday AM – Wednesday AM

Featuring morning continental breakfasts and afternoon refreshments. Be sure to stop by and visit with the exhibitors while enjoying your refreshments.

Lunches

Monday – Tuesday, 12:00 PM
All registered attendees are invited to attend
a complimentary lunch in Exhibit Hall A.

Welcome Reception Monday, 5:30 PM – 7:00 PM

Join fellow attendees in the Exhibit Hall A for a time to socialize and renew old acquaintances.

2022 HPS EXHIBITORS

AAHP / ABHP

191 Clarksville Road Princeton Junction, NJ 08550 888-282-3446 www.aahp-abhp.org

The AAHP advances the profession of Health Physics and encourages the highest standards of ethics and integrity in its members. The AAHP offers membership to all individuals who have been certified by the American Board of Health Physics (ABHP), known as Certified Health Physicists (CHPs).

American Nuclear Society (ANS)

555 N. Kensington Ave. La Grange Park, IL 60526 708-579-8226 www.ans.org

Bronze Sponsor

Booth: 119

The American Nuclear Society is a nonprofit, international professional organization representing the fields of nuclear science and technology. ANS promotes the awareness and understanding of the applications of nuclear science and technology to the general public and policymakers, while providing networking and professional development opportunities. Visit ans.org for more information.

Argon Electronics (UK) Ltd. Booth: 314

16 Ribocon Way Progress Business Park Luton Bedfordshire, LU4 9UR UK 44 1582 491616 www.argonelectronics.com

Argon provides training instruments to enable you to provide safe, cost effective and integrated training in the use radiation and Hazardous Material detection devices. Our simulation products span a diverse range of nuclear industry detectors including survey meters, dosimeters and spectrometers to permit comprehensive instruction in the correct use of critical safety equipment and provide an enhanced capability to demonstrate regulatory compliance and emergency response preparedness. Argon simulators can be used for individual and local training, or can be combined with the PlumeSIM system for real time, instrumented, offsite release scenario-based field and virtual classroom exercises.

Berkeley Nucleonics Corporation

2955 Kerner Blvd San Rafael CA 94901 415-453-9955

Bronze Sponsor

www.berkeleynucleonics.com

Berkeley Nucleonics' has provided industry-leading solutions to businesses and agencies working in the field of nuclear and radiation detection, identification and research. Offering RIIDS, Personal Detectors and Check Sources, along with unparalleled customer support. We also boast a fully-online suite of training resources and courses with our BNC Academy platform.

Bionomics

PO Box 817 Kingston, TN 37763 865-220-8501 www.bionomics-inc.com

GOLD SPONSOR

Booth: 100

Booth: 419

Bionomics Inc. is the leading service provider to generators of low level radioactive waste and mixed waste. With 30+ years in business, we have the proven experience and knowledge to reduce client risks. We disposition common and specialty waste streams, with scheduled pickups to meet the needs of our clients. We use our own trained and qualified brokers and technicians to provide specialty supplies, make pickups, track waste, and arrange for final processing and disposal at only the top-tier facilities. We provide disposal certificates for all shipments. We also perform specialty projects, such as decontamination, decommissioning, lab cleanouts, surveys, and disposal of legacy wastes.

Bladewerx

4529 Arrowhead Ridge Dr. S.E. Rio Rancho NM 87124 505-892-5144 bladewerx.com

Bladewerx and its subsidiary Shieldwerx provide instrumentation, custom software, neutron and gamma shielding, and neutron activation foils to the radiation protection and measurement industry.

C&C Irradiator Service, LLC

1030 Evarts St. NE Washington, DC 20018 240-604-7959 www.ccirradiator.com

Silver Sponsor

Booth: 300

C&C Irradiator Service is a service provider for both x-ray and gamma self-shielded irradiators. We provide preventative maintenance to decommissioning and everything in between. We're like Santa Claus and visit facilities once a year to make sure their device(s) are on the nice list. If they're naughty for too long, they may end up on the CIRP list...

CRCPD Conference of Booth: 117 Radiation Control Program Directors, Inc.

112 East Main Street, Suite 1 Frankfort, KY 40601 502-227-4543 www.crcpd.org

The Conference of Radiation Control Program Directors (CRCPD) is a nonprofit, non-governmental professional organization that promotes consistency in addressing and resolving radiation protection issues, encourages high standards of quality in radiation protection programs, and provides leadership in radiation safety and education.

Eckert & Ziegler Isotope Products

1380 Seaboard Industrial Blvd Atlanta, GA 30318 404-352-8677 www.ezag.com GOLD SPONSOR

Booth: 208

Eckert & Ziegler Isotrak supports laboratory quality management, radiation protection, research, security, and operations across the nuclear industry. Our high-quality, traceable radioactive calibration sources are manufactured in ISO17025 accredited laboratories in the US and Germany. We are an ISO17043 accredited Proficiency Testing Provider offering a variety of sample types.

Foss Therapy Services, Inc. Booth: 217

5938 Satsuma Avenue North Hollywood CA 91601 626-437-6606 www.fosstherapyservies.net

Foss Therapy Services has designed, manufactured and maintained radiation systems worldwide since 1991. We manufacture proprietary self-contained and beam irradiators as well as providing source reloads/disposals for all devices. FTS can design a custom system to meet your specific needs and also provide service for your current device.

FUJI Electric – SME Associates Booth: 110

1180 8th Ave W Suite 135 Palmetto, FL 34221 941-845-4844 www.smeassoc.com

Fuji Electric in conjunction with SME Associates provide Radiation Instrumentation to US and America's markets. SME Associates is Fuji's representatives for technical sales, sales support, marketing, training, and technical services

Booth: 118

Booth: 218

Gamma Products, Inc.

7730 W. 114th Place Palos Hills, IL 60465 708-974-4100

www.gammaproducts.com

Gamma Products, Inc. has been designing and manufacturing scientific instruments for over 55 years. Our product line includes: low background α/β automatic proportional counting systems, low background α/β manual proportional counting systems, a gas free automatic α/β counting system, RA226/8 & gamma automatic sample changers, lead or steel counting and storage shields.

H3D, Inc

812 Avis Dr Ann Arbor, MI 48108 734-661-6416 www.h3dgamma.com

H3D® offers the world's highest-performance imaging spectrometers. Quickly identifying and localizing gamma-ray sources with a single measurement, H3D is revolutionizing how measurements are performed.

Health Physics Instruments Booth: 102

330 S Kellogg Ave, Ste D Goleta, CA 93117 805 964-3615 www.fwt.com

Health Physics Instruments has been serving the Health Physics community for over 50 years. We manufacture and calibrate instruments and detectors that measure gamma, neutron, beta, and alpha radiation. Our products include portable neutron survey meters, sophisticated fixed monitors, rem meters, dosimeters, multichannel analyzers and custom solutions.

Hi-Q Environmental Products Co.

Silver Sponsor

Booth: 201

7386 Trade Street San Diego, CA 92121 858-549-2820 www.HI-Q.net

HI-Q Environmental Products Company (HI-Q) is an approved nuclear commercial grade supplier for the design and manufacture of custom and commercial air sampling equipment, systems, and subsystems under its ISO 9001:2015 Certified Quality Assurance Program. HI-Q has been providing Air Sampling & Radiation Monitoring Equipment, Systems and Services to the nuclear and environmental monitoring industries since 1973. HI-Q's product line ranges from complete stack sampling systems to complex ambient air sampling stations. HI-Q's product catalog includes continuous duty high & low volume air samplers, radiation measurement instrumentation, radiation monitoring systems, air flow calibrators (per ANSI Z540.3-2006 and ISO 17025:2017), radioiodine sampling cartridges, collection filter paper and both paper-only and combination style filter holders. Along with the ability to design complete, turn-key, stack and fume hood sampling system, HI-Q has the unique capability to both design and test complete stack and fume hood sampling system per the requirements of ANSI N13.1-1969 through 2021.

HPS 2023 Annual Meeting – National Harbor, MD

Booth: 226

Join us for the HPS 2023 Annual Meeting, 23–27 July 2023, at the Gaylord National Harbor!

HPS Publications

Booth 424

The Health Physics Society (HPS) issues several types of official publications: the HPS website, Health Physics News, the Health Physics Journal, Operational Radiation Safety, special publications (proceedings and educational materials), and American National Standards. Meet HPS editors and share your thoughts on what we are doing and what you would like to see us do. While you are here, enter our book drawing. It's as easy as filling out a survey to let us know your thoughts on the HPS website and publications. We are giving away over \$3,000 worth of health physics-related books!

Intelligent Business Links

81 Rue du Serpolet Lamanon 13113, France 33640892443

Offering market intelligence advice to the international radiation protection market for over 30 years.

Booth: 325

Whether you're looking:

- · market intelligence
- · routes to market for your products,
- · for quality products to represent or
- are interested in using them, if I can help I will.

IRPA 16 Booth: 116

The Health Physics Society (HPS) is proud to welcome IRPA delegates and radiation safety professionals from around the world to the 16th International Congress in Orlando, Florida. Joining us in welcoming IRPA to North America are the Canadian Radiation Protection Association and Sociedad Mexicana de Seguridad Radiológica. This will be the first time in 51 years that the International Congress has been held in the United States and the first time since 1992 that it has been held in North America.

J.L. Shepherd & Associates Booth: 302

1010 Arroyo Street San Fernando, CA 91340 818-898-2361 www.jlshepherd.com

J.L. Shepherd & Associates products include Cs-137 and Co-60 sources, biological research, blood component, space effects testing, sterilization and process irradiators. Gammacell 220 Co-60 reloads and uploads. Gamma, beta and neutron instrument calibration and dosimeter irradiation facilities. Irradiator/calibrator security upgrades, service, repair, relocation and decommissioning for current and extinct manufacturers. Hot cell windows and leaded glass.

LabLogic Systems, Inc. Booth: 104

1911 N US HWY 301 Tampa, FL 33619 813-626-6848 www.lablogic.com

LabLogic specializes in instrumentation and software dedicated to the measurement and analysis of radioisotopes used in environmental, pharmaceutical, nuclear medicine and research laboratories. Our products include liquid scintillation counters, radiation monitors, personal dosimeters, radio-chromatography instruments and software, microplate readers and a variety of radiation safety consumables.

LANDAUER & RaySafe

2 Science Road Glenwood, IL 60425 800-323-8830 www.landauer.com

LANDAUER and RaySafe help meet the occupational radiation safety needs of customers worldwide. Our people, products and technology form the basis of a comprehensive set of solutions to meet the vital needs of Radiation Safety Officers in health care, industry, military and first responders. From medical physics consulting to radiation safety education, our team can offer you the help needed to maintain compliance and stay informed.

Ludlum Measurements, Inc

501 Oak Street Sweetwater, TX 79556 325-235-5494 www.ludlums.com



Booth: 304

Booth: 200

Booth: 316

Ludlum Measurements, Inc. has been designing, manufacturing and supplying radiation detection and measurement equipment in response to the world's need for greater safety since 1962. Throughout its 60 year history, it has developed radiation detection technologies and instruments in support of enhancing the safety of personnel and the environment.

Mazur Instruments

200 South Wilcox Street #448 Castle Rock, CO 80104 303-325-7463

www.mazurinstruments.com

Mazur Instruments designs, develops and manufactures handheld survey meters used by professionals and organizations across the globe to detect, measure and monitor nuclear radiation. Made in the USA, the company's instruments are competitively priced and offer ruggedness, high reliability, outstanding battery life, autonomous data-logging, inline statistics and wireless connectivity.

Mirion

800 Research Parkway Meriden, CT 06450 800-243-4422 www.mirion.com



Booth: 407

Booth: 402

Mirion Technologies is comprised of over 2500 talented professionals, passionate about delivering world class products, services and solutions in the world of radiation detection, measurement and protection. In partnership with our customers in nuclear power plants, military and civil defense agencies, hospitals, universities, national labs, and other specialized industries, Mirion Technologies strives to deliver cutting edge products and services that constantly evolve based on the changing needs of our customers. Combining state of the art technology with exceptional customer service, Mirion is dedicated to providing an unmatched experience in radiation detection and instrumentation.

NRRPT

P.O. Box 3084 Westerly, RI 02891 401-637-4811 nrrpt.org

The objective of the Registry is to encourage and promote the education and training of Radiation Protection Technologists and, by doing so, promote and advance the science of Health Physics.

Office of Radiological Security Booth: 425

1000 Independence Ave SW Washington, DC 20585 202-586-5000

www.energy.gov/nnsa/office-radiological-security-ors

The Office of Radiological Security (ORS) works with government, law enforcement, and businesses across the globe to protect radio-active sources used for medical, research, and commercial purposes; remove and dispose of disused radioactive sources; and reduce the global reliance on high activity radioactive sources through the promotion of viable non-radioisotopic alternative technologies.

Off-Site Source Recovery Program (OSRP)

P.O. Box 1663 Los Alamos, NM 87545 877-676-1749 osrp.lanl.gov

The Off-Site Source Recovery Program (OSRP) has a National Nuclear Security Administration (NNSA) sponsored mission to recover excess, unwanted, and disused radioactive sealed sources that pose a potential risk to national security, public health, and safety. The program is part of NNSA's Office of Radiological Security.

Booth: 425

ORAU

100 ORAU Way Oak Ridge TN 37830 865-576-3146 orau.org

ORAU provides innovative scientific and technical solutions to advance national priorities in science, education, security and health. Through specialized teams of experts, unique laboratory capabilities and access to a consortium of more than 120 major Ph.D.-granting institutions, ORAU works with federal, state, local and commercial customers to advance national priorities and serve the public interest. A 501(c)(3) nonprofit corporation and federal contractor, ORAU manages the Oak Ridge Institute for Science and Education (ORISE) for the U.S. Department of Energy (DOE). Learn more about ORAU at www.orau.org.

Booth: 114

Ortec Booth: 115

801 South Illinois Avenue Oak Ridge, TN 37830 865-482-4411 www.ortec-online.com

ORTEC is a global manufacturer of radiation detectors and nuclear instrumentation used by government and industrial laboratories, nuclear facilities, medical research, nuclear safeguards, and homeland security professionals. Specializing in radioisotope identification and High Purity Germanium detectors, ORTEC has been a technology leader in the nuclear field for over 60 years. ORTEC is a global brand under the Electronics Instruments Group of AMETEK.

PerkinElmer Booth: 317

940 Winter Street Waltham, MA 02451 781-663-6900 www.perkinelmer.com

PerkinElmer, Inc. offers automated analytical solutions designed to optimize the efficiency of your daily workflows. With our innovative bioprocessing solutions enabling accurate, quantitative, high-throughput characterization of adeno-associated virus (AAV) particles, monoclonal antibodies, and proteins, PerkinElmer is committed to innovating for a healthier world.

Perma-Fix Environmental Services, Inc.

1093 Commerce Park Dr., Suite 300 Oak Ridge, TN 37830 865-251-2078 www.perma-fix.com

Perma-Fix Environmental Services, Inc. is a nuclear services company and leading provider of nuclear waste management services. We provide project management, decontamination and decommissioning, waste management, remediation, and radiological protection, surveying, safety and industrial hygiene services. Perma-Fix operates three waste treatment facilities, providing the most comprehensive waste management services nationwide.

Booth: 126

Booth: 203

Booth: 319

Booth: 416

PHDS Corporation

3011 Amherst Road Knoxville, TN 37921 865-603-5640 phdsco.com

Philotechnics, Ltd.

201 Renovare Blvd. Oak Ridge, TN 37830 865-483-1551 www.philotechnics.com

Philotechnics celebrates its 40th year as a radiological services company. Now with offices in Tucson, we bring a unique combination of technical knowledge, waste management capabilities, and health physics experience that bring life cycle value to radiological projects. Philotechnics operates two licensed facilities and can mobilize to any location in the US to support client needs.

Polimaster Inc

44873 Falcon Place, Suite 128 Sterling, VA 20166 703-525-5075 www.polimaster.us

Polimaster Inc. delivers the solutions for radiation control since 2004. Everyday our instruments help thousands of professionals all over the world to solve various tasks of radiation control – detection, localization, monitorization and, radionuclide identification. Our product line includes: Electronic Personal Dosimeters, Personal Radiation Detectors, Radiometers, Spectroscopic Personal Radiation Detectors etc.

Qaltek Associates

3998 Commerce Cir Idaho Falls, ID 86401 208-270-3932 www.qaltek.com

Sandia National Labs Program Booth 216 Radiation Protection

1515 Eubank Blvd. SE Albuquerque, NM 87123 www.sandia.gov

For more than 70 years, Sandia has delivered essential science and technology to resolve the nation's most challenging security issues. Sandia National Laboratories as a contractor for the U.S. Department of Energy's National Nuclear Security Administration. We provide radiation protection support services to Sandia and are the steward of the corporate Radiation Protection Program. Personnel support the development and implementation of critical operational elements of the SNL RP Program, which is established to meet the requirements of 10 CFR 835. We routinely interface directly with radiological workers of various disciplines and backgrounds throughout SNL and provide guidance on regulatory requirements and best radiation protection practices.

Radiation Safety & Control Services

93 Ledge Road Seabrook, NH 03874 603-778-2871 www.radsafety.com

RSCS provides expertise radiation safety. We plan and execute nuclear and radiological work and solve unique problems from radiological tasks to ensure that work is performed safely and effectively. Contact us for radiological project management, professional consulting, technical staffing, radiation safety training, radiation training simulators, instrument and analytical lab services.

SE International

PO BOX 39, 436 Farm Road Summertown, TN 38483 931-964-3561 www.seintl.com

Manufacturer of the Radiation Alert® product line, offering affordable handheld ionizing radiation detection instruments including Geiger counters, dosimeters, multi-channel analyzers, Area Monitors, for surface and air contamination. Proven reliable in Emergency Response, environmental, industrial, laboratory, research, Health physics, and educational fields. We provide excellence in instrumentation, reliability and customer service.

Radium Incorporated

463 Dinwiddle Ave Waynesboro, VA 22980 540-942-5734 radiuminc.com

Silver Sponsor

Booth: 125

Booth: 418

Booth: 324

Radium has developed a next generation of gamma radiation shielding technology. Our patented (#10262763) ClearView Radiation Shielding liquid solution is developed to be a lightweight, non-hazardous alternative to the industry's existing heavy and toxic lead shielding. Our shields are being used by hospitals in nuclear medicine departments, theranostics such as Lu-177 and I-131 therapies, nuclear medicine along with DOE labs, radwaste sites, etc.

Spectral Labs Incorporated

15920 Bernardo Center Drive San Diego, CA 92127 858-207-3727 spectrallabs.com

Silver Sponsor

Booth: 405

Booth: 219

RadQual Global Sources

4137 Commerce Circle Idaho Falls, ID 83401 208-524-5300 www.radqual.com

Silver Sponsor

Booth: 215

RadQual is the exclusive distributor for LEA throughout the United States and Canada. LEA's calibration and reference sources are measured according to ISO 17025:2017 under COFRAC accreditation, which provides the same traceability to SI as the National Institute of Standards and Technology (NIST).

The Spectral Labs mission is to leverage our broad technical skill set and the product development passion of our Employee Owners to innovate practical, high-quality solutions developed through keen focus on customer requirements. Our experience lies in product development and manufacturing of instrumentation and software for military and first responders.

Spectrum Techniques

106 Union Valley Road Oakridge, TN 37830 865-482-9937

www.spectrumtechniques.com

Spectrum Techniques is your primary source for exempt quantity radionuclides, radiation detection and measurements instrumentation. Applications include teaching in nuclear medicine, health physics, chemistry, biology and nuclear engineering. See our web site at Spectrumtechniques.com for MCAs, nuclear counters and ratemeters. Source types include disk, rod, laminated and needle sources.

Booth: 214

Booth: 415

Booth: 124

Thermo Fisher Scientific

1 Thermo Fisher Way
Oakwood, OH 44146
800-766-7000
www.thermofisher.com/us/en/home/industrial/
radiation-detection-measurement.html

The radiation detection and measurement portfolio of products from Thermo Fisher Scientific have been used in a wide range of applications throughout the world. From TLD crystal growth to spectroscopic handheld instruments, we have a solution for your radiation detection and identification needs.

Thomas Gray & Associates, Inc. Booth: 409

1205 West Barkley Avenue Orange, CA 92868 714-997-8090 TGAINC.com

Thomas Gray and Associates, Inc. (TGA) is a licensed radioactive services company that offers a full suite of health physics consulting that includes facility decommissioning, on-site services, training, radioactive materials processing, disposal brokerage, nuclide identification, transportation, packaging, and decay-in-storage services.

Ultra Energy

7 Lancaster Road Ferndown Industrial Estate Wimborne Dorset, BH21 7SQ UK 44 1202 850450 www.ultra-electronics.com

Ultra Electronics Nuclear Control Systems specialise in the supply of radiation detection systems to the nuclear industry. Product supplied include measurement instruments for dose-rate, contamination and the measurement of radioactive concentration in air and liquids. Ultra Electronics - NCS support operating NPP's, fuel cycle facilities and decommissioning projects around the World.

U.S. Nuclear Regulatory Commission (NRC)

11555 Rockville Pike, MS TWFN 2A77 Rockville, MD 20852 301-415-7000 www.nrc.gov

The mission of the U.S. Nuclear Regulatory Commission is to license and regulate the Nation's civilian use of radioactive materials to provide reasonable assurance of adequate protection of public health and safety and to promote the common defense and security and to protect the environment.

USTUR Washington State University

1845 Terminal Drive, Suite 201 Richland, WA 99354 509-946-6870 ustur.wsu.edu

The United States Transuranium & Uranium Registries (USTUR) is a research program that studies actinide elements deposited within the human body – in persons with measurable, documented exposures to those elements.

Versant Medical Physics and Radiation Safety

119 N. Church St, Suite 201 Kalamazoo, MI 49007 888-316-3644 www.versantphysics.com GOLD SPONSOR

Booth: 107

Booth: 225

Booth: 112

Versant Physics is the creator of Odyssey, a Radiation Safety Software suite used by Hospitals, Pharmaceutical companies, Businesses, and Universities. Versant Physics also provides exceptional quality consulting and support services including RSO support, Radiation Safety Audits, Surveys, Physics Calculations, Online Continuing Education Courses, and Personnel Dosimetry Badge Management services.

Zievert

6 Huron Dr, Suite 1B Natick, MA 01760 508-653-7100 www.zievert.com

Silver Sponsor

Booth: 224

Zievert is offering more than 100 types of radiation detection instruments, including radiation survey meters, activity counters, radioisotope identification devices (RIDs), backpack radiation detectors (BRDs), pedestrian and vehicle portal monitors (RPMs), etc. Additional information is available on www.zievert.com

2022 UNIVERSITY TABLES

Clemson University

342 Computer Ct. Anderson, SC 29625 864-656-1014 www.clemson.edu/neesrwm

Colorado State University

CSU/ERHS 1618 Campus Delivery Fort Collins, CO 80523 970-491-0563

vetmedbiosci.colostate.edu/degree-programs/graduate/ms-radiological-health/health-physics/

Colorado State University offers an MS in health physics (ABET accredited), with concentrations in radioecology and radiochemistry, as well as a PhD program. CSU has established relationships with Fukushima, Los Alamos National Laboratory, Idaho National Laboratory and others as key partners in the education of students.

Oregon State University, School of Nuclear Science and Engineering

151 Batcheller Hall Corvallis, OR 97331 541-737-2343 ne.oregonstate.edu

Founded in 1959, OSU School of Nuclear Science and Engineering boasts a global influence and are one of the top programs in the United States. We are known for our progressive research, large-scale test facilities, and industry and governmental partnerships. With students from around the globe; world-class faculty hailing from China, Iran, Poland, Slovakia, and the United States; and more than 1,300 alumni living and working in the United States and abroad, we are driving the future of nuclear science through engineering and health physics.

University of Alabama at Birmingham

1716 9th Ave S Birmingham, AL 35233 541-250-1975 www.uab.edu/shp/cds/health-physics

The UAB MS in Health Physics program strives to provide a quality educational experience that prepares students to be skilled professionals who will equitably serve in a diverse workforce, who will contribute to the profession throughout their careers, and who will uphold the highest standards of ethics and integrity both personally and professionally.

Sunday Professional Enrichment Program (PEP)

All sessions take place in the Spokane Convention Center

SUNDAY

8:00 AM - 10:00 AM

PEP 1-A Room 201 AB

Control of Hazards from Ultraviolet Lamps and Arcs *Sliney D*

PEP 1-B Room 201 C

Alpha Spectroscopy for the Health Physicist Clemmer M

PEP 1-C Room 202 AB

Using the Updated CAP88-PC and STARGET Codes for Estimating Dose and Risk from Chronic Atmospheric Releases

Littleton B

10:30 AM - 12:30 PM

PEP 2-A Room 201 AB

Nonionizing Radiation: An Overview of Biological Effects and Exposure Limits

Edwards B

PEP 2-B Room 201 C

Gamma Spectroscopy for the Health Physicist

Clemmer M

PEP 2-C Room 202 AB

Contemporary Topics in Radiation Protection: Ethics and Insider Threat Security Risks

Emery R

1:30 PM - 3:30 PM

PEP 3-A Room 201 AB

Laser Safety for Health Physicists

Edwards B

PEP 3-B Room 201 C

New Pixelated CZT 3D Detection System for Applications in Nuclear Power, Nuclear Research & Medical Imaging

Miller DW

PEP 3-C Room 202 AB

Introductory R programming with the 'Radsafer' package Hoque M

3:30 PM - 5:30 PM

PEP 4-A Room 201 AB

Retrospective dosimetry in nuclear forensics

Hayes R

PEP 4-B Room 201 C

Calculating Effective Dose and Risk of Cancer from Internal Intake and External Exposure to Radioactive Material

Stuenkel D

PEP 4-C Room 202 AB

Federal Radiological Response Teams

Groves K

Scientific Program

Presenter's name is asterisked (*) if other than first author. All sessions take place in the Spokane Convention Center. This meeting has applied to CAMPEP for approval of 25 MPCEC hours...

MONDAY

6:45 AM - 7:45 AM

MAM-A.3 10:00 am

DOE Domestic and International Health Studies

Al-Nabulsi I

10:30 am

DOF

CFL-1 Centennial Ballroom B

How to Remove and Replace your Cesium Irradiator MacKenzie CJ

10:15 am MAM-A.4

NRC's University Nuclear Leadership Program

Coffin S, Hebron-Isreal N US NRC.

8:00 AM - 9:10 AM

MAM-PLEN Plenary Session

Centennial Ballroom 300AB

Health Physicist: The Next Generation, Building Capacity for

MAM-A.5

our Radiation Protection Future at the Nuclear Regulatory Commission

Clark T **US NRC**

8:00 am MAM-PLEN.1

Welcoming Comments

Cardarelli J HPS

10:45 am MAM-A.6

An Overview of the 2022 OSTP Recommendations for Coordinating Radiation Biology Research

Boyd MA

MAM-PLEN.2

MAM-PLEN.3

U.S. Environmental Protection Agency

8:10 am

Radiological Protection for the Next Generation

Clement C

11:00 am MAM-A.7

Connolly DA

Landauer Lectureship

Calabrese F

8:40 am

HPS and DC: The HPS Government Relations Program

HPS

9:30 AM - 11:15 AM

MAM-A **HPS Government Relations Program**

Chair: Craig Little

Centennial Ballroom 300A

MAM-B **Special Session: Data Quality**

9:30 AM - 11:30 AM

Chair: Jeff Chapman

Centennial Ballroom 300B

9:30 am MAM-A.1

Interacting with Federal Agencies and Congress: The HPS **Government Relations Program**

Little CA **HPS**

9:30 am MAM-B.1

Adapting the Data Quality Process to the Needs of Radiological Emergency Response

Becker EM, Mosser J

Pacific Northwest National Laboratory, Environmental Protection Agency

9:45 am MAM-A.2

HPS Government Relations Committee Activities

Ring JP

Beth Israel Deaconess Medical Center

9:45 am MAM-B.2

Upper Tolerance Limits for Radiological Decision Making

Obiri M, Newburn LN, Fagan DK Pacific Northwest National Laboratory

MONDAY

10:00 am MAM-B.3 10:15 am MAM-C.4

Statistical methods for subsurface decommissioning

Huckett JC, Weller ZD*, Fagan DK, Johnson CD Pacific Northwest National Laboratory

10:15 am MAM-B.4

Statistical methods to analyze continuously collected data

Fagan DK, Obiri MO, Newburn LN, Bunn AL, Huckett J Pacific Northwest National Laboratory

10:30 am MAM-B.5

Data quality assessment of continuously collected survey data

Bunn AL, Ikenberry TA*, Fagan DK, Newburn LL Pacific Northwest National Laboratory

10:45 am MAM-B.6

In an Age of Misinformation and Disinformation: Yes, Data Quality Still Matters

Chapman JA, Mieskoski R NNSA

11:00 am MAM-B.7

Panel

9:30 AM - 11:15 AM

MAM-C External Dosimetry

Chair: Nolan Hertel

Centennial Ballroom 300C

9:30 am MAM-C.1

"Hostages to Compliance": Optimizing Reasonableness and Implementing Critical Thinking in External Dosimetry

Passmore CN

Passmore Dosimetry Consulting Services

9:45 am MAM-C.2

Radiation exposure during boating activities: towards more realistic modelling and less conservatism

Griffin KT, Hertel NE* Georgia Institute of Technology

10:00 am MAM-C.3

Charged Particle Contributions to Local Skin Dose from Neutron Irradiations

Veinot KG, Hertel NE*, Hiller MM, Eckerman KF Y-12 National Security Complex, Georgia Institute of Technology, Independent Consultant Thermo Fisher Scientific NetDose Dosimetry Service NVLAP Accreditation

LaFrate PJ

Thermo Fisher Scientific

10:30 am MAM-C.5

Revision of the ANSI/HPS N13.11-2009

Ushino T, Benevides LA, Harris, Jr. WS, Isbell KM, Jones DF, Lantz MW, Perle SC, Piper RK, Soares CG

The MJW Companies, US Navy, US Army, Oak Ridge National Laboratory, US Department of Energy, Arizona Public Service, Mirion Dosimetry Service, Pacific Northwest National Laboratory, National Institute of Standards & Technology

10:45 am MAM-C.6

Thermo Fisher Scientific NetDose Dosimeter Performance

Ramlo MJ

Thermo Fisher Scientific

11:00 am MAM-C.7

Occupational Dose Trends in Cardiology

Kirr M Landauer

9:30 AM - 11:15 AM

MAM-D Power Reactor

Chair: Rick Adams

Centennial Ballroom 300D

9:30 am MAM-D.1

Thirty Years of International NPP Worker Outage Dose Reduction Operating Experience Sharing under OECD NEA / IAEA ISOE Program

Miller DW, Boyer BR

University of Illinois, Tennessee Valley Authority

9:45 am MAM-D.2

Radiological Characterization in Bare Leu U-10mo Before And After Heat Treatment

Calderin Morales D, Huber ZF, Soderquiest CZ, Arendt CL, Joshi W, Brooks KP, Rossiter MA, Lavender C Pacific Northwest National Laboratory

10:00 am MAM-D.3

Advantages Of Real-Time Positioning for Nuclear Power Health Physics Operations

Rashidifard NB, Jarrow D, Kost J, Berrien W, Moerel F Mirion Technologies

MAM-D.4 10:15 am 2:50 pm MPM-A.2

The Effect of Radiation and Dose on Diffusion Pump Oil

Smith JP, Wright CS, Larson G, Guin T, Bliznyuk VN, DeVol TA Clemson University, Savannah River National Laboratory

10:30 am MAM-D.5

Research Reactor Waste Challenges/Achievements

Doenges DD

University of Missouri Research Reactor

11:00 am MAM-D.6

Current Status of Radiation Controlled Areas in Korean **Nuclear Power Plants**

Kim SJ, Choi WS, Son JH, Kim HP, Song CJ Chosun University

12:15 PM - 2:15 PM

PEP M-1 Centennial Ballroom A

ICRU 95: Operational Quantities for External Radiation **Exposure**

Hertel NF

PEP M-2 Centennial Ballroom B

Laser Safety the Next Level

Barat K

PEP M-3 Centennial Ballroom C

Integration of Health Physics into Emergency Response and Information Communication

Sugarman S

PEP M-4 Centennial Ballroom D

Internal Dose Calculations for Nuclear Medicine Applications Sabin M

2:30 PM - 5:50 PM

MPM-A

Special Session: Magnetic Field Effects & Safety for Health Physicists

Chair: Peter Sprenger, John Metyko

Centennial Ballroom 300A

2:30 pm MPM-A.1

NMR/MRI Physics Primer

Jafari MF

Morristown Medical Center

Static Magnetic Field Sources recognized and not so much

Barat KI

Laser Safety Solutions

MPM-A.3 3:10 pm

Magnetic Resonance Safety

Kanal E

University of Pittsburgh Medical Center

4:10 pm MPM-A.4

BREAK

4:30 pm MPM-A.5

MR Suite Design & Shielding

Kellogg T ETS-Lindgren

4:50 pm MPM-A.6

Static Magnetic Field Measurements: Overview of

Instruments and Techniques

McWilliams FF. Haes DL*

MIT. Consultant

MPM-A.7 5:10 pm

Effects of Magnetic Fields on Pacemakers/Defibrillators

Jafari ME

Morristown Medical Center

5:30 pm MPM-A.8

Preclinical 7T MRI, micro-PET, and micro-CT in a BSL3

Amurao MR, Szatkowski DJ, Cook SH, Quirk J, Boschert K Washington University in St. Louis

2:30 PM - 5:55 PM

MPM-B **Accelerator**

Chair: Robert May

Centennial Ballroom 300B

2:30 pm MPM-B.1

Removal of highly activated Isotope Production Facility window assembly from the window-collimator cask

Duran MD, Vigil JV*

LANL

2:50 pm

MPM-B.2

Utility and assessment of the code TALYS-1.96 in acceleratorbased production of radioisotopes.

Akabani G

Asociación Mexicana de RadioProtección

3:10 pm MPM-B.3 Characterization of DD and DT Neutron Generators at Georgia

TechHertel NE, Mukhopadhyay S
Georgia Institute of Technology

3:30 pm MPM-B.4

BREAK

3:45 pm MPM-B.5

High dynamic range neutron dosimetry: applications of the novel NDX dose rate meters at accelerators

Degtiarenko PV Jefferson Lab

4:10 pm MPM-B.6

An LSTM Deep Learning Network for Background Radiation Prediction

Stavola A, Zhang H, Ferguson H, Degtiarenko P, Li J, Kwan C Thomas Jefferson National Accelerator Facility, Old Dominion University, Applied Research LLC

4:25 pm MPM-B.7

Analysis of Relative Hazards and Detection Capabilities for Radionuclides at the Spallation Neutron Source

Hillis JA

Oak Ridge National Laboratory

4:40 pm MPM-B.8

High Power Beam Dump Shielding Design for the LCLS-II-HE Low Emittance Injector

Rosenstrom A, Santana M, Dewji S Georgia Institute of Technology, SLAC National Accelerator Laboratory

4:55 pm MPM-B.9

Accelerator Section Business Meeting

2:30 PM - 4:45 PM

MPM-C Academic Health Physics

Chairs: Steve Grimm, Angela Meng

Centennial Ballroom 300C

2:30 pm MPM-C.1

Development of the Research Facilities to Support a Next Generation University Research Reactor

Hugger NA, Medich DC Worcester Polytechnic Institute 2:45 pm

Radiation Safety for Animal Research Study - Columbia University's Experience

Meng RA, Caracappa PF Columbia University

3:00 pm

MPM-C.3

MPM-C.2

Mysteries at the Radiation Safety Office

Grimm SL

Georgia Institute of Technology

3:15 pm MPM-C.4

Experiencing Ionizing Radiation: A Virtual Reality Radiation Protection Game

Robinson MB, Noey JD, Lieng EY, Mumick HS, Nunu GA, Wade MN, Kearfott KJ

University of Michigan

3:30 pm MPM-C.6

Break

4:15 pm MPM-C.7

A Training Program For General Laboratory Workers At Academic Institutions

Pickering JJ Emeritus

4:30 pm MPM-C.8

Radiation Detection Design Challenges for a First Year Undergraduate Introductory Engineering Course

Kearfott KJ, Kent AJ, Trager ME, Noey JD University of Michigan

2:30 PM - 4:15 PM

MPM-D Risk Assessment

Chair: Darrell Fisher

Centennial Ballroom 300D

2:30 pm MPM-D.1

Machine Learning Methods and Multivariate Epidemiology in Radiation Risk Assessment Models

Lee H, Agasthya GA, Hanson HA, Logan JS, Houri JM, Kapadia AJ, Dewji SA

Georgia Institute of Technology, Oak Ridge National Laboratory

2:45 pm MPM-D.2

How the Science of Radiation Biology has Helped Remove the Crippling Fear of Low-Level Radiation

Brooks AL, Conca JL, Glines WM, Waltar AE Washington State University, UFA Ventures, Inc., Texas A&M University, American Nuclear Society

3:00 pm MPM-D.3 3:30 pm MPM-D.6

Break

Dose Mapping Comparison Study of Gamma Rays And X-Rays in Preclinical Models

Gunther CS, Steri V, Camara Serrano JA, Caravaca Rodriguez J, Nostrand CV, Seo Y

C&C Irradiator Service LLC, University of California San Francisco, University of California Berkeley, Lawrence Berkeley National Laboratory

3:15 pm MPM-D.5

Clonal Hematopoiesis of Indeterminate Potential and the Risk of Exposure Induced Death for Mars Mission Scenarios Werneth CM, Patel ZS, Blattnig SR, Thomposn MS, Pattarini JM, Huff JL

NASA Langley Research Center, KBR, NASA Johnson Space Center

4:00 pm MPM-D.7

Radiological Assessment of Commonly Consumed Food Crops Grown in Rustenburg, South Africa

Olagbaju PO, Wojuola OB, Tshivhase VM North West University

4:15 pm MPM-D.8

Should the Limit on Radiation Dose to the Public be Revised? Fisher DR

Versant Medical Physics and Radiation Safety

4:30 pm MPM-D.9

Panel Discussion

6:00 PM - 7:00 PM

P: Poster Session Exhibit Hall A

P.1

The Enhancement of a Radiation Safety Research Laboratory Inspection Program at a Large Academic University

Ranade RM, Zittle MJ, Campbell PG University of Washington Seattle

P.2

Free Web-Based Assessment Scientist and Gamma Spectroscopy Training Provided by US DOE and US EPA to Improve Nuclear Incident Response

Fournier S, Enghauser M, Kalinowski A*, Griggs J, Litman R, Chapman J. Gill J

Sandia National Laboratories, US Environmental Protection Agency, Environmental Management Support, Inc., FEMA Nuclear Incident Response Team

P.3

Review of radium accumulation and effects in algae: a work-in-progress

Gonzales AK, Donaher SE, Wang J, Powell BA, Martinez NE Clemson University

P.4

Radioactive Potassium-40 in Water Softeners

Billa B, Beitollahi M, Adzanu S, Atkins M Porters Chapel Academy, University of Utah, Alcorn State University

P.5

How safe are Organic Fertilizers- A Radioactivity Assessment Study

Hooker J, Billa J, Adzanu S, Adjaye J Alcorn State University

P.6

Radon Levels in Ground Water of Alcorn State University Campus

Jackson D, Billa J, Adzanu S, Adjaye J Alcorn State University

P.7

Radium Concentrations in Sludge Samples from Water Treatment Facilities

James D, Billa J, Adzanu S, Adjaye J Alcorn State University

P.8

Radioactivity in Fish Native to Lower Mississippi Watersheds Shoulders F, Billa J, Adzanu S, Adjaye J Alcorn State University

P.9

Assessment of personal dosimeter response with energy and geometry of exposure for evaluating the reconstruction of organ dose for Korean radiation workers.

Jeong HY, Chung YS, Kim JS, Yoo JR, Park SH KIRAMS, Han Yang Univ

P.10

Further characterization of BeO detectors for applications in external and medical dosimetry

Kara E, Woda C Helmholtz Zentrum München

P.11

The Gap in NRC Financial Assurance and Insurance Liability for Blood and Research Gamma Irradiators

Kamen J, Abraham E, Perricelli D, Price S Mount Sinai, Healthcare Risk Advisors, Alliance insurance Services Inc

P.12

Characterization of Airborne Particulates Containing Naturally Occurring Radioactive Materials in Welding Rod Manufacturing Industries

Park JH, Lee BM, Lee SY, Kim MS, Kim KP Kyung Hee University

P.13

Investigation of Unexpected Effluent Peaks on Cyclotron Vault PM-11 Sodium Iodide Detector

Silvestrini E, North CJ* Northwell Health, Hofstra University

P.14

Determination of time-dependent counting efficiency to consider the exposure scenario using the transportable radiation detection instruments

Park M, Yoo J, Kim HS, Lee S Korea Institute of Radiological and Medical Sciences

P.16

A Risk Comparison between Lifestyle, Socioeconomic Status, and Radiation among Japanese Nuclear Workers (J-EPISODE)

Kudo S, Furuta H, Saigusa S Radiation Effects Association

P.17

Review of Computer Programs for Risk Assessment of Radioactive Waste Overland and Maritime Transportation

Ryu GW, Nam HW, Heo JB, Kwak MW, Kim KP Kyung Hee University

P.18

Derivation of Dose Constraints of PWR Type Reactor for General Public

Jin YH, Seo HS, Kim KH, Kim JW, Kim KP Kyung Hee University

P.19

Radiation safety investigation of non-medical planned exposure radiation practices in Taiwan

Hsu FY, Chen LY* National Tsing Hua University, Louisiana State University

TUESDAY

6:45 AM - 7:45 AM

CEL-2 Centennial Ballroom B

Radiation Protection of the Public and the Environment Stewart M

8:00 AM - 9:10 AM

TAM-PLEN Plenary Session

Centennial Ballroom 300AB

8:00 am TAM-PLEN.1

Welcoming Update Comments

Cardarelli J HPS

8:10 am TAM-PLEN.2

Long-Term Strategy for Low-Dose Radiation Research in the United States

Gray J

8:40 am TAM-PLEN.3

New Initiatives in Radiation Protection Sciences Held K

неіа к NCRP

9:30 AM - 10:30 AM

TAM-A1 Dose Reconstruction

Chair: Mauritius Hiller

Centennial Ballroom 300A

9:30 am TAM-A1.1

Revision of the post-Chernobyl Thyroid Dosimetry System in Ukraine

Masiuk S, Chepurny M, Buderatska V, Ivanova O, Boiko Z, Zhadan N, Fedosenko G, Kukush A, Talerko M, Drozdovitch V* State Institution "National Research Center for Radiation Medicine of the National Academy of Medical Sciences of Ukraine", Taras Shevchenko National University of Kyiv, Institute for Safety Problems of Nuclear Power Plants, National Cancer Institute, NIH, DHHS

9:45 am TAM-A1.2

Estimation of radiation gonadal doses for the American-Ukrainian trio study of parental irradiation to Chernobyl fallout and germline mutations in offspring

Drozdovitch V, Bakhanova E, Kryuchkov V, Golovanov I, Chizhov K, Bazyka D, Gudzenko N, Trotsuk N, Mabuchi K, Hatch M, Cahoon EK, Little MP, Kukhta T, Berrington de Gonzalez A, Chanock SJ, Chumak V

National Cancer Institute, NIH, DHHS, National Research Centre for Radiation Medicine, Burnasyan Federal Medical and Biophysical Centre, United Institute of Informatics Problems

10:00 am TAM-A1.3

Dose reconstruction in the village of Metlino, Techa River region, Southern Urals, Russia

Hiller M, Woda C, Degteva M, Bugrov N, Napier B Helmholtz Zentrum München, Urals Research Center for Radiation Medicine, Pacific Northwest National Laboratory

10:15 am TAM-A1.4

Reconstruction of Organ Dose from Emergency Work Dose at Fukushima: J-EPISODE

Furuta H, Kudo S, Saigusa S Radiation Effects Association

10:45 AM - 11:45 AM

TAM-A2 Radiobiology and Biological Response

Chair: Yuiko Chino

Centennial Ballroom 300A

10:45 am TAM-A2.1

Difference in Long-term WBC Response in Pediatric and Mature Rhesus Macaques

Chino Y, Olson JD, Cline JM, Johnson TE Colorado State University, Wake Forest University School of Medicine

11:00 am TAM-A2.2

Establishment of the Next Generation Omics-Based Anthropomorphic Phantoms for Radiation Protection - The Impact of The Human Cell Atlas Project.

Akabani G

Asociación Mexicana de RadioProtección

11:15 am TAM-A2.4

The Neutrophil to Lymphocyte Ratio Shows Evidence for Chronic Inflammation in a Radium Dial Painter Cohort

Goans RE, Toohey RE, Iddins CJ, Mumma M, McComish SL, Tolmachev SY

 ${\it MJW~Corporation, REAC/TS, International~Epidemiology~Institute,} \\ {\it USTUR}$

11:30 am TAM-A2.5

Radiobiology of Select Radionuclides in Hanford Site Tank Waste

Glines WM, Brooks AL, Hoel DG

Washington State University Tri-Cities, Medical University of South Carolina

9:30 AM - 11:45 AM

TAM-B Emergency Response

Chair: Steve Sugarman

Centennial Ballroom 300B

9:30 am TAM-B.1

The Importance Of Effective And Understandable Communication Of Radiation-Related Information

Sugarman SL SummitET

9:45 am TAM-B.2

The Radiation Field Training Simulator (RaFTS): Reducing Dose by Simulating Sources

White GK, Kreek SA, Dunlop WM, Oakgrove JD, Bower DE, Trombino DG, Swanberg EK, Pike SD, King JN Lawrence Livermore National Laboratory, Argon Electronics (UK) Limited

10:00 am TAM-B.3

Final Results from Nuclear Accident Simulation Study Comparing 2017 vs. 1992 Protective Action Guidelines

McMahon MD Tulane University

10:15 am TAM-B.4

Electromagnetic Reliability Effects Probability (EMREP) tool strength and stress testing.

Bak MT

DoD Defense Threat Reduction Agency

10:30 am TAM-B.5

Challenges in Translation of Biodosimetry Diagnostics to the Field: Prediction of Total Body and Partial Body Exposures to Radiation Using Plasma Proteomic Expression Profiles

Sproull M, Shankavaram U, Camphausen K NIH/NCI/ROB

10:45 am TAM-B.6

Gamma Radioactivity Detection Limits and Dose Assessment in Artificial Human Urine Using Sodium-Iodide and High-Purity Germanium Detectors

Burn AG, Haines DK, Khan AJ, Torres MA, Faye SA, Costello CA, Hoffman TJ, Semkow TM

Wadsworth Center, NYS Department of Health, Bureau of Environmental Radiation Protection 11:00 am TAM-B.7

Impact Analysis of Age-based demographic data and FGR 15 on Mortality Estimations in HPAC

Dant JT, Castillo IA, Nye CG

Applied Research Associates, Defense Threat Reduction Agency

11:15 am TAM-B.8

The Advisory Team for Environment, Food and Health

Chen G U.S. EPA

11:30 am TAM-B.9

RadResponder Network – A Quick Walkthrough with the Newest Updates

Chen G U.S. FPA

9:30 AM - 11:00 AM

TAM-C Topics in Health Physics

Chair: Ben Edwards

Centennial Ballroom 300C

9:30 am TAM-C.1

National Academies' Study on Radioactive Sources, Applications and Alternative Technologies

Kosti O

National Academies

9:45 am TAM-C.2

An Evaluation of Nuclear Regulatory Commission and Agreement States Future Directives

Jue TM, Gulshan Z, Akhavanik H California Department of Public Health, Nuclear Regulatory Commission

10:00 am TAM-C.3

The current problems in the quantification of radiation exposure

Sabol J

Police Academy of the Czech Republic in Prague

10:15 am TAM-C.4

Regulator requirement of smoke detector

Al Somali OY Saudi Aramco

10:30 am TAM-C.5

A Phantom Study of X-ray Fluorescence Measurements of Iron, Zinc, and Selenium in Subcutaneous Blood Pool

Mahjan V, Gherase MR California State University Fresno 10:45 am TAM-C.6

X-ray Fluorescence Measurements of Strontium Concentration in a Lamb Bone Sample

Gherase MR, Berrios M*
California State University Fresno

9:30 AM - 11:30 AM

TAM-D Special Session: Use of Drones to Enhance Surveys

Chair: Shannon Thompson

Centennial Ballroom 300D

9:30 am TAM-D.1

A Review Of The Applications Of Drones For Radiological Surveys

Thompson SW PNNL

10:00 am TAM-D.2

UAV-Based Gamma Surveys for NORM Applications

Alecksen TJ

Environmental Restoration Group, Inc.

10:30 am TAM-D.3

UAV-borne spectrometry applications for geological mapping and monitoring of radioactive ecological loads (case studies)

Štěpán V, Thinová L, Klusoň J, Martinčík J, Otáhal P Czech Technical University in Prague, National Institute for Nuclear, Chemical and Biological Protection

11:00 am TAM-D.4

A Primer On Drone-Borne Radioelement Mapping

van der Veeke S, Limburg J, Koomans RL University of Groningen, Medusa Radiometrics

9:30 AM - 10:45 AM

TAM-E

Special Session: Rad Air NESHAPs

Chairs: Sandra Snyder, Michael Stewart

Room 302AB

9:30 am TAM-E.1

U.S. Environmental Protection Agency Update on the Radionuclide NESHAPs

Walsh JP, Rustick JH U.S. EPA

9:45 am TAM-E.2

U.S. Environmental Protection Agency Update on Compliance Codes

Littleton BK, Stuenkel DO* U.S. Environmental Protection Agency

10:00 am TAM-E.3

DOE Subpart H Report

Stewart M, Snyder SF* DOE-HQ, PNNL

10:15 am TAM-E.4

Regulatory Overview of Compliance with Washington State Radioactive Air Emissions Regulations During Cleanup of a Breached Cs-137 Irradiator Sealed Source

Martell PJ, Schmidt JW Washington State Department of Health

10:30 am TAM-E.6

Surrogate Selection and Methods to Account for Omitted Radionuclides in CAP88PC

Harshman AM, Scofield PA Oak Ridge National Laboratory, Strata-G

12:15 PM - 2:15 PM

PEP T-1 Centennial Ballroom D

The Case Against The LNT

Fellman A

PEP T-2 Room 302 AB

Performing ANSI Z136-Based Laser Hazard Calculations *Edwards B*

PEP T-3 Room 402 C

Design, Licensing and Commissioning of a New Nuclear Medicine Accelerator Facility

Kelley S

1:30 PM - 6:30 PM

1:30 PM - 5:30 PM

TPM-A

AAHP Special Session: The System of Radiological Protection, Part 1

Chairs: Scott Schwahn, Christopher Clement

Centennial Ballroom 300A

1:30 pm TPM-A.1

Why Revise the System of Radiological Protection?

Rühm W, Clement CH ICRP

2:15 pm TPM-A.2

The Process for Developing New Recommendations for Radiological Protection

Cool DA ICRP

2:45 pm TPM-A.3

IRPA perspective on the Review of the System of Radiological Protection.

Magnusson SM, LeGuen B, Chapple CL Icelandic Radiation Safety Authority, IRPA

3:15 pm TPM-A.4

Break

3:45 pm TPM-A.5

How the ICRP System of Radiological Protection Influences EPA's Guidance and Regulations

Nagata JS, DeCair SD, Boyd MA U.S. Environmental Protection Agency

4:15 pm TPM-A.6

NCRP's Views on Radiation Protection Guidance

Held KD NCRP

4:45 pm TPM-A.7

Panel

5:30 pm TPM-A.8

AAHP Business Meeting

TPM-B
Special Session: Remediation
of Contaminated Sites

Chair: Jeff Whicker, Lisa Manglass

Centennial Ballroom 300B

1:30 pm TPM-B.1

Adaptive Management of Radioactively Contaminated Sites

Whicker JW

Independent Consultant

2:00 pm TPM-B.2

Implementing As Low As Reasonably Achievable to Performance Assessments using Structured Decision Making and Decision Analysis

Black PK, Stockton TB, Perona RA, Catlett KM Neptune and Company, Inc.

2:30 pm TPM-B.3

Retrospective Detection Sensitivity for GPS-Based Gamma Radiation Surveys

Alecksen TJ, Whicker RD Environmental Restoration Group, Inc.

3:00 pm TPM-B.4

Radiological Clearance of Property at DOE-EM Sites

Anderson AL

US Department of Energy

3:30 pm TPM-B.5

Break

4:00 pm TPM-B.6

NRC Decommissioning Research and Related Guidance Development

Barr CS, Aird T US NRC

4:30 pm TPM-B.7

Update on Revisions to the Multi-Agency Radiation Survey and Site Investigation Manual

Stuenkel DO. Anderson AL

U.S. Environmental Protection Agency, U.S. Department of Energy

5:00 pm TPM-B.8

Environmental/Radon Section Business Meeting

1:30 PM - 5:00 PM

TPM-C

Special Session: Challenges, Barriers, and Successes in an HP Career – From STEM to Retirement

Chair: Wendy Kuhne, Rachel Nichols

Centennial Ballroom 300C

1:30 pm TPM-C.1

Challenges, Barriers, and Successes in a HP Career - From STEM to Retirement

Kuhne WW

Savannah River National Laboratory

1:45 pm TPM-C.2

Educational opportunities and challenges for women in health physics: a man's perspective.

Harris JT

Purdue University

2:00 pm TPM-C.3

Challenges Faced in Recruiting Students and Running a New Masters in HP Program

Caffrey EA UAB

2:15 pm TPM-C.5

Discussion

2:30 pm TPM-C.8

Key Decisions that Defined my Career Pathway

Salame-Alfie A

HPS

2:45 pm TPM-C.9

Getting Involved in the Health Physics Society – What are you Waiting for??

Simpkins A ORAU

3:00 pm TPM-C.10

Discussion

3:15 pm

Break

3:45 pm TPM-C.11

Considerations in knowledge transfer from a "seasoned" health physicist

Higley KA

Oregon State University

4:00 pm TPM-C.12

Late Career and Retirement: Giving Back to the Society and STEM

Morris I K

TX Low Level Waste Compact Commission

4:15 pm TPM-C.13

Discussion

4:30 pm TPM-C.14

Women in Radiation Protection Section

2:30 PM - 5:30 PM

TPM-D Internal Dosimetry

Chair: Sara Dumit

Centennial Ballroom 300D

2:30 pm TPM-D.1

Revision of the ICRP 141 Pu Systemic Model to Incorporate the HAT Model and the Hepatic Portal Vein

Strom DJ, Avtandilashvili M, Felsot AS, McComish SM, Å efl M, Tabatadze G, Tolmachev SY

Washington State University, NV5/Dade Moeller

2:45 pm TPM-D.2

Misclassification of Causes of Death Among USTUR Registrants: Death Certificates vs. Autopsy Reports

McComish SL, Liu X, Martinez FT, Zhou JY, Tolmachev SY U.S. Transuranium and Uranium Registries, Washington State University, Weill Cornell Medicine, U.S. Department of Energy

3:00 pm TPM-D.3

Dose Assessment following Pu-238 Glovebox Breach at Los Alamos National Laboratory

Klumpp JA, Bertelli L, Dumit S, Poudel D* Los Alamos National Laboratory

3:15 pm TPM-D.4

Modeling of a plutonium-238 inhalation incident treated with DTPA at Los Alamos National Laboratory

Dumit S, Miller G, Poudel D, Bertelli L, Klumpp JA Los Alamos National Laboratory, Retired

3:30 pm TPM-D.5

BREAK

3:45 pm TPM-D.6

Tools for effective communication with radiation workers: Improving how to listen, relate, empathize, and communicate internal doses

Dumit S, Matta T, Klumpp JA

Los Alamos National Laboratory, Oak Ridge National Laboratory

TUFSDAY

4:00 pm TPM-D.7 Improvements In Collecting Performance Statistics For

Improvements In Collecting Performance Statistics For Hanford In Vivo Counting Systems

Lungu A, Stamper LJ, Antonio CL Hanford Mission Integration Solutions (HMIS)

4:15 pm TPM-D.8

A Novel Biokinetic Model for Chromium and its Intent for Health Physics Applications

Hiller MM, Leggett RW CheMin GmbH, Oak Ridge National Laboratory

4:30 pm TPM-D.10

Review of Uncertain Parameters in ICRP 66 Human Respiratory Tract Model (HRTM)

Margot DE, Kalinowski AE, Cochran LD, Jelsema CM, Dewji SA Georgia Institute of Technology, Sandia National Laboratories

4:45 pm TPM-D.9

Uncertainty Propagation in ICRP 66 Human Respiratory Tract Model (HRTM)

Cochran LD, Jelsema CM, Kalinowski AE, Margot DE, Dewji SA Sandia National Laboratories, Georgia Institute of Technology

5:00 pm TPM-D.11

It Takes Energy to Calculate Dose

Stabin MG

2:30 PM - 5:30 PM

TPM-E Health Physics Instrumentation

Chair: Rick Adams

Room 302AB

2:30 pm TPM-E.1

Development of Metal Halide Perovskite Semiconductors for Radiation Sensing

Tan R, Lukosi ED, Dryzhakov B, Ahmadi M, Hu B, Charest J, Higgins K, Busch C University of Tennessee

2:45 pm TPM-E.2

Epithermal Neutron Field for Dosimetry and Instrument Testing

Mozhayev AV, Piper RK, Meza JR, Christ JF, Berg RK, Maine AL, Dutcher EB

Pacific Northwest Natl Lab

3:00 pm TPM-E.3

Application and Comparison of Multi-Robot Exploration Methods for Radioactive Source Localization

Chung LK, Chan A, Li Y, Wong A, Davis CC, Noey JD, Kearfott KJ Stanford University, University of Michigan 3:15 pm

Design Improvements to a Low Cost Radiation-Detecting Weather Station for Nuclear Science Outreach

Kent AJ, Noey JD, Kearfott KJ University of Michigan

3:30 pm TPM-E.5

TPM-E.4

Interfacing a Radiation Detector to an Intelligent Radiation Awareness Drone

Kim RA, Trager ME, Davis CC, Ho RS, Kent AJ, Noey JD, Kearfott KJ University of Michigan

3:45 pm TPM-E.6

Electronics Circuit Design Considerations for Novel Radiation Detection Instruments

Noey JD, Kent AJ, Jautakas L, Kennings TW, Kearfott KJ University of Michigan

4:00 pm TPM-E.7

Break

4:15 pm TPM-E.8

A Mapping and Navigation Algorithm for an Intelligent Radiation Awareness Drone

Davis CC, Chung LK, Trager ME, Kim RA, Noey JD, Kearfott KJ University of Michigan, Stanford University

4:30 pm TPM-E.9

Analysis of Minimum Detectable Concentrations for Environmental Samples in a Novel High Sensitivity Large Volume Spectroscopy System

Noey JD, Kearfott KJ University of Michigan

4:45 pm TPM-E.10

Quality Control Program for High Precision Radiation Dose Delivery in Operational Health Physics Facilities

Noey JD, Stewart CJ*, Kearfott KJ University of Michigan

5:00 pm TPM-E.11

Building Our Own: Design Challenges for an Intelligent Radiation Awareness Drone

Trager ME, Kim RA, Davis CC, Ho RS, Phatke A, Sumter KH, Kidambi M, Wang P, Noey JD, Kearfott KJ University of Michigan

5:15 pm TPM-E.12

Reevaluating Legacy Neutron Survey Meters

Rashidifard NB Mirion Technologies

WEDNESDAY

6:45 AM - 7:45 AM

CEL-3 Centennial Ballroom B

Establishing a Program to Produce Ac-225 with a Superconducting Linear Accelerator: Lessons Learned Bakken A

8:00 AM - 9:10 AM

WAM-PLEN Plenary Session

Centennial Ballroom 300AB

8:00 am WAM-PLEN.1

Welcoming Update Comments

Cardarelli J HPS

8:10 am WAM-PLEN.2

History and Accomplishments of the Veterans Advisory Board on Dose Reconstruction

Roadman C

8:40 am WAM-PLEN.3

DOE Dose Reconstruction

Calhoun G NIOSH

9:30 AM - 11:15 AM

WAM-A Medical Health Physics

Chair: Glenn Sturchio

Centennial Ballroom 300A

9:30 am WAM-A.1

Medical Radioisotope Production from Uranium and Radium

Bakken AC, Wahlen RN, Johnson NC, Peters WA, Grimm TL, Boulware CH. Gelis AV

Niowave Inc., University of Nevada Las Vegas

9:45 am WAM-A.2

Evaluation of Radiation Exposure to Personnel in Novel Biology-Guided Radiotherapy Workflow

Jaramillo AM, Pagan CE, Chavarria I, Grabarkewitz R, Pompos A, Cai B, Everett S, Amen MJ UT Southwestern 10:00 am WAM-A.3

A Health Physics Evaluation of Yb169 Brachytherapy Treatment for Cervical Cancers

Jalbert MR, Medich DC Worcester Polytechninc Institute

10:15 am WAM-A.4

Development of Surface Contamination Action Levels for a Multistate Medical Licensee

Ram V, Sturchio GM Mayo Clinic

10:30 am WAM-A.5

Feasibility of safe outpatient radio-targeted treatment in pediatric patients following administration of Iodine-131 Omburtamab for leptomeningeal disease

Prasad K, Chu BP, Bellamy M, Pandit-Taskar N Memorial Sloan Kettering Cancer Center

10:45 am WAM-A.7

Patient Specific Neutron Shielding For Electronic Device Attached To Proton Patient; Case Study

Rahimi R, Taylor M, Eblan M, Fan J, Wang P INOVA Schar Cancer Institute

11:00 am WAM-A.8

The UF-MSK Computational Phantom Library of Adult and Pediatric Patients for Medical Dosimetry

Dawson RJ, Baggett JM, Wang Y, Smither WW, Dinwiddie LE, Wehmeier SK, Domal SJ, Kofler CB, Bolch WE University of Florida

9:30 AM - 12:00 PM

WAM-B Special Session: DOE Health Studies Part 1

Chair: Isaf Al-Nabulsi, Ashley Golden

Centennial Ballroom 300B

9:30 am WAM-B.1

New Developments in the Dosimetry of the Japanese Atomic Bomb Survivors

Cullings HM, Bolch WE, Funamoto S, Sato T, Lee C, Egbert SD, Hertel NE, Domal SJ, Griffin KT, Paulbeck CJ Radiation Effects Research Foundation, University of Florida, Japan Atomic Energy Agency, US National Cancer Institute, Georgia Institute of Technology, Johns Hopkins University

9:55 am WAM-B.2

Radiation Risk of Cancer Incidence in the Life Span Study of Atomic Bomb Survivors

Ozasa K

Radiation Effects Research Foundation

WFDNFSDAY

10:20 am WAM-B.3 10:20 am

Biorepository of A-Bomb Survivors and their Offspring

Tanabe O, Hayashi T, Imaizumi M, Kajimura J, Matsuda Y Radiation Effects Research Foundation

10:45 am WAM-B.4

Recent Improvements in Dose Reconstructions for the **JCCRER Russian Studies**

Napier BA, Smith MA, Eslinger PW, Efimov AV, Vostrotin W, Vvedensky VE, Degteva MÖ, Shishkina EA, Tolstykh EI Pacific Northwest National Laboratory, Southern Urals Biophysics Institute, Urals Research Center for Radiation Medicine

11:10 am WAM-B.5

Follow-up and Risk Analyses in the Mayak and Expanded **Techa River Cohorts**

Preston DL, Krestinina LY, Sokolnikov ME, Stram DO Hirosoft International, Urals Research Center for Radiation Medicine, Southern Urals Biophysics Institute, University of Southern California

11:35 am WAM-B.6

Radiation Research And The Russian Radiobiological Human **Tissue Repository**

Loffredo C, Azizova T

Georgetown University, Southern Urals Biophysics Institute

9:30 AM - 11:50 AM

WAM-C

Special Session: The HPS Standards Organization

Chair: Antonio Triventi

Centennial Ballroom 300C

WAM-C.1 9:30 am

The Health Physics Society Standards Committee (HPSSC)

Triventi A **HPSSC**

9:40 am WAM-C.2

Radiation Protection Standards: ANSI/HPS N13 Accredited Standards Committee

Barnett JM. Potter CA

Pacific Northwest National Laboratory, Sandia National Laboratories

WAM-C.3 10:00 am

ANSI N43 Report

Jones C, Whitman R* US Army Public Health CMD WAM-C.4

Participation In International Radiation Protection Standardization

Herrold JF

University of Wyoming, US NTAG Chair ISO TC 85

WAM-C.5 10:40 am

Break

10:50 am WAM-C.6

Panel

9:30 AM - 11:45 AM

WAM-D

Decontamination and Decommissioning

Chair: Phil Rutherford

Centennial Ballroom 300D

WAM-D.1 9:30 am

Efficiency Comparison of Hybrid Radiation Transport Variance Reduction Methods for Wide Area Environmental **Contamination Assay Applications**

Asano EA, Dewii SA

Georgia Institute of Technology

9:45 am WAM-D.2

Visual Sample Plan (VSP) geospatial analysis tools for environmental decision making

Huckett JC, Weller ZD*, Newburn LN, Fagan DK, Johnson CD, Simpson BC, Bunn AL

Pacific Northwest National Laboratory

10:00 am WAM-D.3

Workplace Monitoring and Energy Analysis Of Low Energy **Beta Contamination**

Iwatschenko-Borho MI

Thermo Fisher Scientific Messtechnik GmbH

10:15 am WAM-D.4

Decommissioning in California: 20+ Years of Politics vs. Science

Rutherford PD

Phil Rutherford Consulting

10:45 am WAM-D.5

Decommissioning Section Business Meeting

2:30 PM - 5:30 PM

WPM-A

AAHP Special Session: The System of Radiological Protection, Part 2

Chairs: Scott Schwahn, Christopher Clement

Centennial Ballroom 300A

2:30 pm WPM-A.1

State Perspectives on Changes to the System of Radiological Protection

Leek AE, McBurney R CRCPD, Iowa DPH

2:45 pm WPM-A.2

ICRP Radiation Protection Recommendations Considered and Applied to DOE Order 458.1 and DOE-STD 1196-2021

Corredor CE

Department of Energy

3:15 pm WPM-A.3

Medical Uses of Radiation and the System of Radiological Protection

Dauer LT

Memorial Sloan Kettering Cancer Center

3:45 pm WPM-A.4

Accounting for Nonlinearity in Radiation Protection

Ulsh Brant

M.H. Chew Associates

4:15 pm WPM-A.5

Revisiting the Concepts of Reasonableness and Tolerability of Risk in the System of Radiological Protection: ICRP On-Going Reflections

Schneider TL ICRP – CEPN

4:45 pm WPM-A.6

Panel

2:30 PM - 5:45 PM

WPM-B

Special Session: DOE Health Studies Part 2

Chair: Isaf Al-Nabulsi, Ashley Golden

Centennial Ballroom 300B

2:30 pm WPM-B.1

U.S. Transuranium and Uranium Registries: 2010 – 2022 Research Accomplishments and Collaborative Efforts

Tolmachev SY

U.S. Transuranium and Uranium Registries, Washington State University

2:55 pm WPM-B.2

Uncertainties in Radiation Dose Assessment for Internally Deposited Plutonium in Support of Radiation Epidemiology

Sefl M, Zhou JY, Avtandilashvili M, McComish SL, Tabatadze G, Tolmachev SY

U.S. Transuranium and Uranium Registries, Washington State University, U.S. Department of Energy

3:10 pm WPM-B.3

Beryllium in Tissues of Former Nuclear Workers

Avtandilashvili M, Larivià re D, Momoshima N, Wegge D, Brockman JD, Tolmachev SY

U.S. Transuranium and Uranium Registries, Washington State University, Laval University, Kyushu Environmental Evaluation Association, University of Missouri – Columbia

3:25 pm WPM-B.4

Plutonium bioassay models for reconstruction of doses for Los Alamos National Laboratory and Rocky Flats workers

Samuels CE, Leggett RW

ORNL Center for Radiation Protection Knowledge

3:50 pm WPM-B.5

Break

4:05 pm WPM-B.6

Reconstruction of Lung Doses for the Tennessee Eastman Corporation

Bellamy MB, Dauer L, Eckerman K MSKCC, ORNL

4:30 pm WPM-B.7

Impact of the Department of Energy's Comprehensive Epidemiologic Data Resource (CEDR) to the Million Worker Study

Howard SC, Golden AP, Ellis ED, Girardi DJ Oak Ridge Institute for Science and Education

WEDNESDAY

4:55 pm WPM-B.8 3:45 pm

Findings from Department of Energy Cohorts in the Million Worker Study: Los Alamos National Laboratory, Rocky Flats Site, and Tennessee Eastman Corporation

Golden AP, Boice, Jr. JD, Howard SC, Cohen SC, Mumma MT, Bellamy MB, Dauer LT, Samuels C, Eckerman EF, Leggett RW Oak Ridge Institute for Science and Education, Vanderbilt University, National Council on Radiation Protection and Measurements, Epidstat, IEI, Memorial Sloan Kettering Cancer Center, Oak Ridge National Laboratory

5:20 pm WPM-B.9

The Million Person Study of Low-Level and Low-Dose-Rate Health Effects: Importance, Information and Innovation

Dauer LT, Boice, Jr. JD

Memorial Sloan Kettering Cancer Center, NCRP, Vanderbilt University Medical Center

2:30 PM - 4:45 PM

WPM-C Environmental Monitoring

Chair: David Goodman and Jonathan Napier

Centennial Ballroom 300C

2:30 pm WPM-C.1

Quantifying Preferential Tissue Accumulation and Antioxidant Stress Response of a Marine Mussel After Exposure to Radium Paint

Donaher SD, Dunn RP, Powell BA, Van den Hurk P, Martinez NE Clemson University, University of South Carolina

2:45 pm WPM-C.2

Use of 14C-PFOA to study uptake and effects of PFOA in Brassica juncea

Wattier BD, Gonzales AK, Donaher S, DeVol TA, Martinez NE Clemson University

3:00 pm WPM-C.3

Distribution and Radiological Impact Assessment of Natural Radionuclides in Nevada National Security Site

Liu X, Warren RW MSTS

3:15 pm WPM-C.4

Lightweight, Low-Power, High-Resolution, Pixelated CdZnTe Detectors For Drone-Based Measurements

Goodman DI, Barron DP, Sowers JT, Thomason AM Titan Robotics, Skydio

3:30 pm WPM-C.5

Environmental Measurement of Gamma and Cosmic Radiation Using a Sensitive Spectroscopic Radiation Pager

Iwatschenko-Borho MA

Thermo Fisher Scientific Messtechnik GmbH

4:15 pm WPM-C.7

WPM-C.6

Spatial Representation of Determined Transfer Factors

Napier JB

Break

Pacific Northwest National Laboratory

4:30 pm WPM-C.8

Determination of Gross Alpha and Gross Beta Activity in recently imported organic fertilizer samples, Sri Lanka

Weerakkody TL, Dabare PR, Dissanayake CK Sri Lanka Atomic Energy Board

2:30 PM - 3:30 PM

WPM-D : Health Physicis Evo

Special Session: Health Physicis Evolution in Medical Physics Enterprise

Chair: Ronald Leuenberger

Centennial Ballroom 300D

2:30 pm WPM-D.1

Health Physics Evolution in Medical Physics Enterprise

Leuenberger RD

Louis Stokes VA Medical Center

2:45 pm WPM-D.2

Enterprise Applications for Medical Physics: Past, Present & Future

Leuenberger RD, Misseldine RE* RSO, ARSO

3:00 pm WPM-D.3

Medical Physics Enterprise - VHA Radiation Exposure Monitoring (REM) Registry

Leuenberger RD, Misseldine RE, Dietz AT*, Jordan D RSO, VA Northeast Ohio Healthcare System (VANEOHS), ARSO, University Hospitals of Cleveland

3:15 pm WPM-D.4

Evolving Role of Radiation Safety Officer

Jordan DW

University Hospitals Cleveland Medical Center, Case Western Reserve University

THURSDAY

6:45 AM - 7:45 AM

CEL-4 Centennial Ballroom B

Managing Generally Licensed Devices

Lewandowski M

8:00 AM - 12:00 PM

THAM-A

Special Session: Workings of the Health Physics Society - A "How to" Training Session

Chair: Timothy Taulbee

Centennial Ballroom 300A

8:00 am THAM-A.1

Introduction

8:05 am THAM-A.2

Practical strategies to promote inclusiveness

Martinez NE

Clemson University, ORNL

8:25 am THAM-A.3

Bylaws, Rules, and Standard Operating Procedures

Braun JS

Mayo Clinic

8:45 am THAM-A.4

The Health Physics Society's 'Ask-the-Expert' Feature: A Tool for Risk Communication

Caffrey EA

Radian Scientific LLC

9:05 am THAM-A.5

Transitioning from Student to Early Career Professional for the Health Physicist

Wilson CA, Cochran LD, Condon C University of Missouri, Sandia, PNNL

9:20 am THAM-A.6

Tips on how to prepare for the ABHP Exam

Johnson TE

Colorado State University

9:45 am THAM-A.7

HPS Membership Renewal and Upgrade Overview

Cochran I D

HPS Membership Committee

10:00 am THAM-A.8

Break

10:30 am THAM-A.9

Getting the Most From Your Health Physics Journal

Ulsh B

Health Physics Journal

10:45 am THAM-A.10

Presenting at HPS Meetings: A Program Committee Perspective

Shaw CG

WCS

11:00 am THAM-A.11

Awards and Scientific and Public Issues Committees

Goldin EM

Goldin & Associates

11:15 am THAM-A.12

HPS Continuing Education Programs: Past, Present, Future

Mahathy JM

ORAU

11:30 am THAM-A.13

Radiation Biology for Health Physicists

Ulsh B

M. H. Chew Associates

11:50 am THAM-A.14

Discussion

8:00 AM - 12:00 PM

THAM-B

Special Session: AIRRS Roundtable

Chair: Carl Tarantino

Centennial Ballroom 300B

8:00 am THAM-B.1

AIRRS Special Session

Tarantino C, Vasudevan L, Root C AIRRS

8:00 AM - 11:30 AM

THAM-C

International Collaboration Committee Special Session: How to Influence the Future of Radiological Protection

Chair: George and Amber Harshman

Centennial Ballroom 300C

Please see the online program for the schedule.

THURSDAY

12:15 PM - 2:15 PM

PEP TH-1 Room 302 A

Radiation in Flight

Shonka J

PEP TH-2 Room 302 B

Radon physics

Hayes R

PEP TH-3 Room 402 C

Technical Basis and Operational Experience for Clearance of Personal Property from SLAC Accelerator Facilities Rokni S

1:30 PM - 5:35 PM

THPM-A

Special Session: Non-ionizing Radiation

Chair: Pete Sprenger and Ken Barat

Centennial Ballroom 300A

1:30 pm THPM-A.1

A review of the non-ionizing radiation topics and discussions from the first International Radiation Protection Agency's North American Regional Congress.

Sprenger PJ

Naval Medical Research Unit San Antonio

1:50 pm THPM-A.2

Impact of Concomitant Electromagnetic Energy (EME) Hazards on the Radio-Frequency (RF) Safety Program

Haes DL Consultant

2:10 pm THPM-A.3

Revision of Ultraviolet Exposure Limits at Shorter Wavelengths - UV-C

Slinev DH

Johns Hopkins University School of Public Health

2:30 pm THPM-A.4

Safety Aspects of Germicidal Ultraviolet Radiation

Sliney DH

Johns Hopkins University School of Public Health

2:50 pm THPM-A.5

BREAK

3:05 pm THPM-A.6

Review of case studies for radiofrequency exposures in stadiums, on small cells, towers and rooftops

Thatcher AH, Ludick D, Nell J

Thatcher Consulting LLC, Alphawave Mobile Network Products (Pty) Ltd

3:25 pm

THPM-A.8

NIR Hazards Mitigation for ISS and Lunar Missions

Gaza R, Hayes B, Castro A

Leidos, Exploration & Mission Support 2NASA Johnson Space Center

3:45 pm THPM-A.9

Health Physicists' duty to fight misinformation and disinformation.

Edwards BE

4:05 pm THPM-A.10

BREAK

4:35 pm THPM-A.11

Non-ionizing Section Business Meeting

1:30 PM - 5:40 PM

THPM-B
Special Session: Radiation Safety

Issues in Radiation Oncology

Chair: John Metyko

Centennial Ballroom 300B

1:30 pm THPM-B.1

Alpha DaRT (TM) Institutional Review Board and Clinical Trial Experience

Dauer LT

Memorial Sloan Kettering Cancer Center

1:50 pm THPM-B.2

Emerging Medical Technology Evaluations at the Nuclear Regulatory Commission

Tapp K, Flannery C*

U.S. Nuclear Regulatory Commission

2:10 pm THPM-B.3

Radiation Protection Considerations when Implementing a Mobile Linear Accelerator for an Intraoperative Radiotherapy Program

Young R

IntraOp Medical

THURSDAY

2:30 pm THPM-B.4

To Report, Or Not To Report, That Is The Question In **Radiation Oncology**

Nitsch Pl

UT MD Anderson Cancer Center

THPM-B.5 2:50 pm

BREAK

THPM-B.6 3:05 pm

New Modalities/Technologies - Coordination with State

Regulatory Agencies

Gavathas L, Leek A **CRCPD**

THPM-B.7 3:25 pm

Shielding Design for Emerging Technologies in Radiation

Oncology Martin M

Therapy Physics Inc.

THPM-B.8 3:45 pm

Installation Personnel: Overlooked in Guidance and Regulations for Linear Accelerator Shielding and Surveys

Nimmo EA

4:05 pm THPM-B.9

BREAK

4:20 pm **THPM-B.10**

Medical Section Business Meeting

1:30 PM - 5:30 PM

THPM-C **Special Session: Early-Career Professionals**

Chair: Rachel Nichols, Charles Wilson

Centennial Ballroom 300C

1:30 pm THPM-C.1

Early-Career Professional Section - An Update

Wilson CA, Nichols RP, Wang C

University of Missouri, Duke University

THPM-C.2 1:45 pm

A day in the life of an ECP - Environmental, Internal Dosimetry, and Academia

Caffrey E

Radian Scientific LLC

2:00 pm THPM-C.3

A day in the life of an ECP - Energy

Kraae E Energy Harbor

A day in the life of an ECP - Army HP

Swanson J **US Army**

2:15 pm

2:30 pm THPM-C.5

THPM-C.4

A day in the life of an ECP - Veterinary, University, and Medical

Nichols RP

University of Missouri

2:45 pm THPM-C.7

Break

3:30 pm THPM-C.8

A day in the life of an ECP - Medical

Hinchcliffe B

Yale New Haven Medical

3:45 pm THPM-C.9

Interview considerations for the Health Physicist

Shaw C WCS

THPM-C.10 4:00 pm

Leadership and Volunteering for ECPs

Brackett E MJW

THPM-C.11 4:30 pm

Roundtable for ECPs

Wang C Duke

5:00 pm THPM-C.12

Early Career Professional Section Business Meeting

AAHP COURSES

The Davenport Grand • 16 July 2022

8:00 AM - 5:00 PM AAHP 1

Key Aspects of Radiology and Nuclear Emergency Response and Recovery

Brooke Buddemeier, William Irwin, Angela Leek, Brendan Palmer

This course will provide participants with information and skills that are critical to responding to and recovering from a radiological or nuclear incident. The main topical areas include:

- 1. Review of the key concepts outlined in the newest Federal guidance documents recently updated for nuclear detonation response.
- Review and training on key core aspects of the CBRN Responder system for whole community data collection and situational awareness, and introduction of new simulation and data management features,
- 3. Review of the Radiological Operations Support Specialist program and development of the key aspects of ROSS qualifications, skill development, and integration with state/local jurisdictions.
- 4. Review and demonstration of the newly developed Virtual Evaluation Scenario Tool (VEST) as a remote opportunity for ROSS to practice skills and apply knowledge in a simulated nuclear detonation response environment.

8:00 AM - 12:00 PM AAHP 2 Introductory Radiation Epidemiology & Biostatistics Ashley Golden

Epidemiologic studies of radiation cohorts face many unique challenges from cohort selection to statistical risk modeling approaches and uncertainties. Thus, the purpose of this session is to provide an introductory overview on the methodological and statistical approaches commonly used in radiation epidemiology. This course briefly introduces general epidemiological concepts, study designs, and risk measurements. However, the majority of this course will focus on the analytic decision-making process and risk modeling, including the comparison of Poisson and Cox Proportional Hazards regression techniques, primarily used in radiation epidemiology. The session will conclude with an example of how the concepts are applied for the Million Person Study, a study of chronic low dose radiation in 1 million United States Workers and Veterans.

8:00 AM - 5:00 PM AAHP 3 FRMAC AS-50 Assessment Science Overview

Lainy Cochran, Brian Hunt

The Department of Energy's Federal Radiological Monitoring and Assessment Center (FRMAC) is an asset comprised of representatives of multiple federal agencies that are available on request to support a response to nuclear/radiological accidents and/or emergencies. The FRMAC works with multiple agencies such as the Environmental Protection Agency (EPA) and the Food and Drug Administration (FDA) to establish consistent radiological dose assessment methods to support public protection guidance provided by the EPA's and FDA's Protective Action Guides (PAG). The revised EPA PAG Manual references the FRMAC Assessment Manual (FAM) for radiological dose assessment methods in support of protective action decisions. This presentation provides an overview of the FRMAC Assessment Manual, describes the default methods for radiological dose assessment, and introduces the Turbo FRMAC software tool that automates these assessment methods.

- 1. Introduces the FRMAC function, organizational structure and support capabilities, the EPA and FDA Protective Action Guides, the FRMAC Assessment Manual format and tables; Presents several mathematical concepts used in the dose assessment methods; Introduces the software tool, Turbo FRMAC.
- 2. Presents an overview of the dose assessment methods and mathematical calculations used for Public Protection; Demonstrates the use of the software tool Turbo FRMAC to generate Public Protection dose assessments.
- Presents an overview of the dose assessment methods and mathematical calculations used for the Ingestion Pathway;
 Demonstrates the use of the software tool Turbo FRMAC to generate ingestion dose assessments.

PROFESSIONAL ENRICHMENT PROGRAM (PEP)

Sunday, 17 July through Thursday, 21 July • Spokane Convention Center

ONCE AGAIN

The Professional Enrichment Program (PEP) handouts for the Annual Meeting will not be available in hard copy. For those who preregister, you will be provided with an access code for downloading the handouts approximately two weeks prior to the meeting. For those who register for courses on-site, you will be provided the code when you register.

Please note, not all instructors provide downloadable information.

The Professional Enrichment Program (PEP) provides a continuing education opportunity for those attending the Health Physics Society Annual Meeting. The two hours allotted each course ensure that the subjects can be discussed in greater depth than is possible in the shorter programs offered elsewhere in the meeting.

On Sunday, 17 July, a series of 12 courses will be offered between 8:00 AM – 5:30 PM PDT.

In addition to the above-mentioned sessions for Sunday, 10 PEP lectures are scheduled on Monday-Thursday, 12:15 PM – 2:15 PM PDT. Registration for each two-hour course is \$105 and is limited to 60 attendees on a first-come, first-served basis. Those whose registrations are received before the preregistration deadline will be sent confirmation of their PEP course registration.

Students with a current ID card will be admitted free of charge to any sessions which still have space available after the waiting list has been admitted. Student admission will be on a first-come, first-served basis and will only begin 15 minutes after the start of the session to allow for completion of ticket processing.

AAHP is evaluating the number of Continuing Education Credits awarded for each of the PEP (and CEL) courses based on technical content. Course instructors will be able to provide this information at the time of the presentation. This information will also be made available on the AAHP recertification site after data entry is completed.

Please Note!!

In-Person PEPs will be taught in Spokane, WA. All times shown below are Pacific Daylight Time (PDT). Virtual attendees must adjust for their local time. All PEPs will be viewable by either type of paid PEP attendee.

If a PEP is given virtually you will be sent a link to watch the PEP virtually from home or your hotel room. There will NOT be a room on-site at the convention center to watch the PEP.

If a PEP is given in person, you can participate in the course in person or virtually. If you are attending virtually, you will be sent a link to watch it LIVE. If you are attending in person, the course will take place at the Spokane Convention Center.

Please be on time for your sessions. The lecturer will begin promptly at the scheduled time. Please allow time for check-in. The HPS reserves the right to schedule a substitute speaker or cancel a session in case the scheduled speaker is unavailable.

Attendees not present at the starting time of the session cannot be guaranteed a space, as empty spaces will be filled from the wait list at that time. Spaces left after the wait list has been admitted may be filled with students. If your duties at the meeting cause you to be late for your lecture (e.g., chairing a session), contact the PEP registration desk so that your name can be placed on the waiver list and your space held.

Refund Policy

Requests for PEP refunds will be honored if received in writing by 15 June. All refunds will be issued AFTER the meeting. Exceptions will be handled on a case-by-case basis.

Sunday, 8:00am – 10:00am PDT

PEP 1-A Control of Hazards from Ultraviolet Lamps and Arcs

David Sliney

Room 201 AB

Everyone is familiar with the risks posed by exposure to ultraviolet radiation from outdoor sunlight, but the health physicist is sometimes called on to assess the safety of ultraviolet lamps used in forgery detection, insect light-traps, photocuring - and since COVID-19 - germicidal applications. Open-arc sources, such as welding arcs emit both intense ultraviolet and visible light. This PEP course is designed to review UV hazards and aid in clarifying the risks, control measures, exposure limits and measurement techniques for indoor UV sources. The common questions raised with regard to indoor, artificial sources of UV will be addressed. Are different lamps equally hazardous? What are the differences between UV-A, UV-B and UV-C? What are the safety standards and the recognized human exposure limits to UV? What are the acute and chronic effects from UV exposure? What is an "action spectrum," and why is the wavelength spectral power distribution of the UV source so important? What are the pitfalls in UV source measurement? Do germicidal lamps really pose a serious photocarcinogenic risk when used in an open setting? What is far-UV-C and is it really safer to disinfect occupied rooms? What are the most common UV lamp types? What safety standards exist for indoor sun tanning lamps? Attendees are encouraged to bring their own questions as well.

PEP 1-B Alpha Spectroscopy for the Health Physicist

Mike Clemmer

Room 201 C

This course offers a fast-paced review of the basic principles of alpha spectroscopic analysis for the health physicist. The course includes a review of the nature and origins of alphaparticle emitting radioactivity, basic physics of alpha-particle interaction with matter, considerations and consequences of sample preparation for alpha spectroscopy, alpha spectroscopy system components and calibrations, and a primer on interpretation of alpha spectroscopy data.

PEP 1-C Using the Updated CAP88-PC and STARGET Codes for Estimating Dose and Risk from Chronic Atmospheric Releases

Brian Littleton

Room 202 AB

The U.S. Environmental Protection Agency (EPA) is finalizing a new release of the CAP88-PC model for the National Emission Standards for Hazardous Air Pollutants (NESHAPs) Subpart H compliance demonstration. This new release, Version 4.1.1, fixes a minor error in the recently released Version 4.1, and is accompanied by the STARGET utility which allows for updated meteorology data to be incorporated into the compliance demonstration. CAP88-PC Version 4.1.1 fixes a glitch in the calculation for those radionuclides where previously no data existed for particulate size resulting in an error when running CAP88-PC for these radionuclides in the code. This 2-hour course will help users of CAP88-PC to understand the changes to the model; and demonstrate how meteorological data can be used to update the ".wnd" files needed to run CAP88-PC. The course will also include a brief description of the model and information about the code's architecture, along with demonstrations on the using the code and the STARGET utility. Additional information on future update paths and regulatory approaches will also be presented.

Sunday, 8:00am – 10:00am PDT

PEP 2-A Nonionizing Radiation: An Overview of Biological Effects and Exposure Limits

Ben Edwards

Room 201 AB

This course provides a fundamental overview of nonionizing radiation (NIR) hazards and biological effects. Course attendees will learn the basic terminology and nomenclature, spectral region designations, regulatory framework, and consensus guidance associated with NIR. The course material will begin at the edge of the ionizing part of the electromagnetic (EM) spectrum and walk participants through a tour of the optical, radiofrequency (including microwave), and extremely low frequency (ELF) portions of the EM range, finally ending with static electric and magnetic fields. The existence of a series of exposure limits covering the entire NIR spectrum forms one of the course's basic themes. This continuous line of "safe" exposure levels helps establish the concept that NIR dose-response curves are at least well enough understood at all parts of the spectrum to provide a reasonably safe exposure envelope within which we can operate. After completing this course, attendees will be conversant in the major sources and

associated hazards in each part of the NIR spectrum, along with the recognized exposure limits and control measures for those sources. Armed with this information, safety professionals can better recognize, evaluate, and communicate the hazards associated with the spectrum of significant NIR sources and address workers' concerns in a credible, fact-based, knowledgeable, and professional manner. While some knowledge of optical, radiofrequency, ELF, and static electromagnetic field characteristics may be helpful, both experienced and novice health physicists with NIR interests or responsibilities will benefit from this course.

PEP 2-B Gamma Spectroscopy for the Health Physicist

Mike Clemmer

Room 201 C

This course offers a fast-paced review of the basic principles of gamma spectroscopic analysis for the health physicist. The course includes a review of the nature and origins of gamma-emitting radioactivity, basic physics of gamma interaction with matter, consequences of gamma interactions on gamma spectra, gamma spectroscopy system components and calibrations, gamma spectroscopy analysis methods, and interpretation of gamma spectroscopy data.

PEP 2-C Contemporary Topics in Radiation Protection: Ethics and Insider Threat Security Risks Robert Emery

Room 202 AB

Ethical Decision-Making Tools for Enhancing Organizational Radiation Safety Culture Recent investigations of several tragic events have repeatedly identified the absence of a culture of safety as a common contributing factor. An organization's safety culture is a collective reflection of individual decisions made by its workforce, each carrying with them ethical implications. Safety culture, good or bad, is the sum product of many individual ethical decisions, yet the notion of ethical safety decision-making is not often discussed. This presentation will describe ethical dilemmas radiation safety professionals can encounter, and how the decisions that are made can impact an organization's overall safety culture. A set of ethical decisionmaking tools will be presented, along with a suggested path forward for actually improving safety culture within an organization. Radiation Safety's Role in Mitigating the "Insider Threat" Security Risk While organizations maintain many layers of controls to prevent outsiders from gaining unauthorized access to cause loss or harm, persons who have been granted legitimate access can become an "insider threat" risk, and because

they are very difficult to detect, cause over \$100 billon is losses annually. Although the typical insider targets assets or data, in some cases their actions can also have significant impacts on workplace and environmental health and safety. Because much of an organization's radiation safety program activities are carried out with the workers in their places of work, this represents a unique opportunity to assist in the possible detection of insider threats. This presentation will discuss the threats represented by insiders and will detail their recognized traits so that radiation safety professionals can enhance their situational awareness and report suspicions to the appropriate authorities.

Sunday, 1:30pm - 3:30pm PDT

PEP 3-A Laser Safety for Health Physicists

Ben Edwards

Room 201 AB

This course provides an overview of laser physics, biological effects, hazards, and control measures, as well as a concise distillation of the requirements in the ANSI Z136 .1-2014 Standard for the Safe Use of Lasers. Non beam hazards, emerging issues, and accident histories with lessons learned will also be covered. Course attendees will learn practical laser safety principles to assist in developing and conducting laser safety training, performing safety evaluations, and effectively managing an institutional laser safety program. While some knowledge of laser hazards will be helpful, both experienced and novice health physicists with laser safety responsibilities will benefit from this course. Attendees may find it helpful to bring their own copy of ANSI Z136.1-2014.

PEP 3-B New Pixelated CZT 3D Detection System for Applications in Nuclear Power, Nuclear Research & Medical Imaging

David W Miller

Room 201 C

The state-of-art advancement of CdZxTe gamma cameras launched by the University of Michigan over the past 20 years under the US Department of Defense sponsored research is now in use at over 80% of the US and Canadian nuclear power plants. The H3D CdZnTe gamma cameras verify the adequacy of temporary shielding, contamination control, PWR Crud Burst isotopic mapping and radwaste shipment surveys. The wide adoption of the CdZnTc detector have led to new applications in homeland security, safeguard on nuclear materials as part of the missions of the IAEA and nuclear emergency response. IAEA organized a gamma-ray imaging workshop

and conducted blind test on gamma-ray systems developed by eight different organizations in the world. H3D's pixelated,3-D, CdZnTe gamma cameras were selected for deployment at IAEA for international nuclear safeguards applications. The position-sensitive, 3-dimensional CdZnTe room temperature semiconductor gamma-ray spectrometers and imagers are being evaluated for medical applications including proton beam therapy dose measurements, PET and radionuclide isotopic imaging. New funding from US DOE for sustainable nuclear technologies to develop spectra software wlll be discussed.

PEP 3-C Introductory R programming with the 'Radsafer' package

Mark Hogue

Room 202 AB

Health physicists routinely perform computations, but many of us lack tools that help keep these computations accurate and transparent. Some even resort to - gasp - spreadsheets. In this PEP session, you learn how to quickly get started with R programming, using the radsafer package. The radsafer package provides easy-to-use functions in the following categories: radiation measurements, decay corrections, accessing radionuclide data, and tools for MCNP. (The MCNP tools will be reserved to the end of the class since they are of interest only to MCNP analysts.) R can be challenging to learn if starting from scratch. But starting with a package — a documented set of shared code and data designed for your work — makes the transition easier. All software in this course is free and open-source. The class will start with a brief overview of R and Rstudio. Attendees will perform simple computations in the Rstudio console, then run the same computations from the Rstudio source panel. This will transition to writing and saving work as scripts. A brief look at function writing will provide the user insight into the best way to use the functions provided in radsafer. Next, we will explore the radsafer package and try out functions on realistic examples. Many radsafer functions access the RadData package. RadData contains the International Commission on Radiological Protection (ICRP) Publication 107, Nuclear Decay Data for Dosimetric Calculations - one of the data sets used by ORNL's Radiological Toolbox. More details on the packages are provided at github.com/markhogue/radsafer and github.com/markhogue/RadData. Attendees are encouraged to bring laptops, with any common operating system, loaded with the latest versions of R and Rstudio. Installing radsafer (through the Package menu in Rstudio) automatically installs all needed packages such as RadData. Loading R and RStudio is very straight-forward. If desired, a set of instructions to load the programs is located at: www.sthda.com/english/ wiki/installing-r-and-rstudio-easy-r-programming.

Sunday, 3:30pm - 5:30pm PDT

PEP 4-A Retrospective dosimetry in nuclear forensics

Robert Hayes

Room 201 AB

The physics of thermoluminescence (TL), optically stimulated luminescence (OSL) and electron paramagnetic resonance (EPR) will be reviewed and then shown how these technologies can be used in nuclear forensics, radiological emergency response and epidemiology.

PEP 4-B Calculating Effective Dose and Risk of Cancer from Internal Intake and External Exposure to Radioactive Material

David Stuenkel

Room 201 C

With updated dose coefficients from the International Commission on Radiation Protection (ICRP) for workers and members of the public, and updated cancer risk coefficients to be published in Federal Guidance Report No. 16, there will be updated tools to calculate effective dose and cancer risks from internal intake and external exposure to radioactive material. This Professional Enrichment Program (PEP) provides an overview of the methods used to calculate dose and risk coefficients, highlighting similarities and differences in the two types of coefficients. This PEP provides a discussion of where to find and how to use these coefficients, including examples of how to estimate effective dose and risk from inhalation or ingestion of radioactive material or exposure to radioactive material in the air or on the ground for both acute and chronic intakes and exposures. The PEP also includes a discussion of the different ways to estimate dose and risks for radon-222 and its decay products. This PEP is intended for anyone interested in the calculation of dose and risk coefficients or their application.

PEP 4-C Federal Radiological Response Teams Kenneth Groves

Room 202 AB

This PEP will offer a review of both Federal and State (Federally Funded) Radiological/Nuclear Emergency Response Teams/ Assets. FIRST AND FOREMOST, ALL EMERGENCIES ARE LOCAL (AND AT BEST REGIONAL)! The response times for both Federal and State resources are not fixed; so it is critical that local jurisdictions have planned for the first 24+ hours without outside support. It is critical that 'regional' plans be in place, documented, trained and exercised if your response is to be effective!

Monday, 12:15pm - 2:15pm PDT

PEP M-1 ICRU 95: Operational Quantities for External Radiation Exposur

Nolan Hertel

Centennial Ballroom A

In 2020 the International Commission on Radiation Units and Measurements published ICRU Report 95. The report recommends a new set of operational quantities which are more closely tied to the ICRP protection quantities. The ICRU sphere has been eliminated. In the session the objectives of the report will be presented. The phantoms used in computing the dose conversion coefficients will be discussed. Resulting coefficients for skin dose, eye lens dose, effective dose, and ambient dose will be shown and discussed. Some analysis of the impact of implementing the newly recommended quantities as opposed to using the current set of operational quantities will be discussed. Some time will be carved out for practitioners to discuss the changes.

PEP M-2 Laser Safety the Next Level Ken Barat

Centennial Ballroom B

The goal of this PEP is to discuss a number of topics not commonly addressed in the traditional/introductory laser safety PEP or laser safety officer training. These topics will be of considerable interest to an LSO whether at a university or research facility (excluding medical facilities). The typical laser safety training course for users or Laser Safety Officers is based on the existing laser safety standards. Because of this several topics are either not touched upon or are represented in a limited format due to restrictions on how standard can address items. This even extends to items covered in the non-normative appendixes of standards. This PEP will include material on the items or elements required to be prepared to respond to a laser accident. Laser safety products that are on the market, both traditional and nontraditional which support laser safety efforts. The class will also include a performance exercise to help engage attendees in demonstrating how laser safety can be obtained and the importance of laser safety officer input. As well as the evaluation of a number of over looked audit items and laser use scenarios. I am quite sure all who attended will leave with useful information and ideas to apply to their place of employment.

PEP M-3 Integration of Health Physics into Emergency Response and Information Communication

Steve Sugarman

Centennial Ballroom C

Response and communication go hand-in-hand. In the event of a radiation incident, it is essential that the radiological situation is properly, yet rapidly, assessed so that a proper response can be planned. Various techniques can be employed to help gather the necessary information needed. It is not always necessary to incorporate wholesale changes to the way things may usually be done in the absence of radioactive materials. For instance, stand-off distances, universal precautions, and response PPE that are normally used can also serve to protect personnel when responding to a radiological event. Coupled with a good event history and other data, health physicists can help to develop a strategy for safely and effectively responding to a radiological event. HP support duties can also include assessment of dose to patients/victims. In addition to performing the "normal" health physics duties, assisting with messaging and communication should be looked at as an area where health physicists can be of help. As time goes on and more information ,Äì such as specific source term and chemical/physical form of the involved material, bioassay data, plume data, and other additional data, Äì is received, the health physicist will be called upon to interpret that data and communicate the technical information in an understandable manner to people who need it. It is, therefore, essential that health physicists are able to seamlessly integrate themselves into the response environment and effectively communicate their findings to a wide variety of people that may include on-scene command staff, involved victims, medical care providers, public information officers, decision makers, and others.

PEP M-4 Internal Dose Calculations for Nuclear Medicine Applications

Michael Stabin

Centennial Ballroom D

Internal dose calculations for nuclear medicine applications are based on the well-established concepts and units, as defined by the RAdiation Dose Assessment Resource (RADAR) Committee of the Society of Nuclear Medicine and Molecular Imaging. The RADAR method harmonized the defining equations and units employed to provide quantitative analysis for both nuclear medicine and occupational internal dose calculations. This program will show, from a practical standpoint, how data are gathered and dose calculations are performed in nuclear medicine applications, showing practical examples

to solve different problems. An overview will be given of the current state of the art in the use of internal dose calculations in nuclear medicine therapy, and the promise for future improvements to provide more patient specificity in calculations (in therapeutic applications) and better ability to predict biological effects from calculated doses. Current developments in radiation biology, particularly bystander effects, that are challenging our interpretation of internal dose calculations in nuclear medicine will also be presented.

Tuesday, 12:15pm - 2:15pm PDT

PEP T-1 The Case Against The LNT

Alan Fellman

Centennial Ballroom D

Radiation safety regulations are based on the linear no-threshold (LNT) hypothesis despite overwhelming peerreviewed science demonstrating a carcinogenic threshold or hormesis at low doses. LNT insists that lowering a worker dose by as little as one µSv results in a safer workplace. Regulators and radiation safety professionals have convinced most of the public that evacuating 150,000 persons following Fukushima 'saving' them from tens of mSv improves public health when in fact it caused more than 2,000 fatalities among evacuees. Despite compelling evidence revealing LNT to be fraudulent, the consistent response taken by regulatory agencies and scientific bodies whose recommendations are cited as the basis of regulatory actions is to deflect or rationalize away the science or simply pretend it doesn't exist so as to maintain allegiance to a worldview of radiation safety built on ALARA and LNT. A sample of relevant findings supporting this allegation will be presented.

PEP T-2 Performing ANSI Z136-Based Laser Hazard Calculations

Ben Edwards

Room 302 AB

This course provides a step-by-step guide to performing laser hazard calculations based on the principles and methodology in the ANSI Z136.1-2014 Standard for the Safe Use of Lasers. Attendees will gain an understanding of how to complete these calculations for continuous wave, pulsed, and repetitively pulsed laser systems. While some knowledge of laser hazards will be helpful, both experienced and novice health physicists with laser-safety responsibilities will benefit from this course. However, anyone not already familiar with the fundamentals of radiometry and the arcane conventions of the Z136 series of standards for the safe use of lasers would benefit from

attending the Laser Safety for Health Physicists PEP so they'll have some familiarity with the concepts under discussion. Attendees will also find bringing their own copy of ANSI Z136.1-2014 a useful reference.

PEP T-3 Design, Licensing and Commissioning of a New Nuclear Medicine Accelerator Facility

Shaun Kelley

Room 402 C

Nuclear medicine manufacturing is a quickly growing industry with many new facilities being designed, built and commissioned around the US and the world. Many of these facilities are utilizing new types of technology in the quest to deliver new radionuclides, increased yields, and improved efficiencies which can present new and different challenges in facility design, licensing and commissioning, particularly in agreement states with less experience with operations of this scope. Some examples of these new technologies include accelerator, ion source, target designs and more. These challenges dictate that the Health Physicist should get involved in the process as early as possible for proper design and planning in many areas including but not limited to siting, shielding, ventilation, waste storage and more. This lecture will inform attendees of the areas requiring greatest Health Physics attention and effort, pitfalls to be avoided and suggestions for best practices, all based on a successful recent facility commissioning.

Thursday, 12:15pm – 2:15pm PDT

PEP TH-1 Radiation in Flight

Joseph Shonka

Room 302 A

In 2012, measurements of a extreme solar flare that missed earth by 7 days, along with analysis that showed such an event had a 12% probability of occurrence per decade led the US and UK science and technology advisors to recommend a course of action should such an event occur. Unlike the US, carriers in the EU and UK are regulated, and the doses that would have been received exceeded allowable limits. There are no radiation dose limits for US aircrew and passengers. This PEP will summarize the conclusions of those meetings and address both routine and extreme events from radiation that occur in flight. The PEP will also address methods that are being considered to control that radiation routinely and during space weather events. Recent efforts by the ISO to develop standards for measurement of radiation in flight will also be summarized.

PEP TH-2 Radon physics

Robert Hayes

Room 302 B

The basics of radon and thoron physics as they apply to operational health physics as either an interferent to nuclear operations or as an actual health concern as found in uranium minors. The physics of transport and evolution for radon as it effects airborne air contamination measurements including diurnal variation, wind and transuranic activity deconvolution.

PEP TH-3 Technical Basis and Operational Experience for Clearance of Personal Property from SLAC Accelerator Facilities

Manuel Mejias

Room 402 C

At high energy particle accelerators, induced radioactivity in accelerator components or materials can occur as a direct or indirect consequence to exposure to the particle beam and/or the secondary radiation particles due to beam losses. Management of the potentially activated materials is an important part of the radiation protection program. This presentation addresses the release of the materials from radiological control (i.e., clearance of personal property) in accelerator facilities to meet the DOE Order 458.1 requirements. SLAC, a high-energy electron accelerator facility, has successfully released metals for recycle in the past few years. The SLAC material clearance program with its

technical bases are consistent with the DOE Technical Standard DOE-STD-6004-2016 on "Clearance and Release of Personal Property from Accelerator Facilities." The technical bases that support the clearance of metals (e.g., aluminum, iron, steel, copper, and lead) associated operational experience at SLAC are presented. The emphasis of the technical basis is placed on the volumetric radioactivity aspects due to potential activation at high-energy accelerator facilities and the more challenging measurement methods for volumetric radioactivity. The technical basis includes process knowledge (e.g., characteristics of induced radioactivity, proxy radionuclides versus the hard-to-measure radionuclides, and surface maximum activity), measurement protocols (including quantification of detection capability), and a release criterion based on that the release measurements are indistinguishable from background. SLAC has developed and implemented a material management and release program for the material clearance and metal recycling. The program includes the establishment of radiation detection instrumentation and measurement methods to meet the ANSI N13.12 screening level requirements for clearance of accelerator materials. These instruments include portable instruments with sufficient detection capability for survey on material surfaces, field gamma spectrometer for confirmatory measurements, and a portal gate monitor. The discussion will also include best practices for instrument set-up, field measurements, documentation and record management, and communication with stakeholders. A summary of recycling progress, as well as lessons learned will be provided.

CONTINUING EDUCATION LECTURES (CELs)

Monday, 18 July through Thursday, 21 July

CELs will be taught in Spokane, WA. All times shown below are Pacific Daylight Time (PDT). Virtual attendees must adjust for their local time. All CELs will be viewable by either type of paid CEL attendee.

You can participate in the course in person or virtually. If you are attending virtually, you will be sent a link to watch it LIVE. If you are attending in person, the course will take place at the Spokane Convention Center.

AAHP is evaluating the number of Continuing Education Credits awarded for each of the PEP (and CEL) courses based on technical content. Course instructors will be able to provide this information at the time of the presentation. This information will also be made available on the AAHP recertification site after data entry is completed.

Monday, 6:45am – 7:45am PDT

CEL-1 How to Remove and Replace your Cesium Irradiator

Carolyn McKenzie

Centennial Ballroom B

Cesium irradiators represent a liability to the owner due to their potential use as a dirty bomb, the need for enhanced security for their safe housing and the expense of licensing these large sources. There is a policy initiative within the United States to voluntarily eliminate blood irradiation devices that rely on cesium-137 by December 31, 2027. Both blood and research irradiators can now be replaced with x-ray irradiators for both blood and research use in most applications with equivalent results. We will explore the pros and cons of replacement x-ray irradiators for different applications and their primary features will be highlighted. Steps to take to replace your cesium irradiator will be outlined using the Cesium Irradiator Replacement Program (CIRP) to cover part of the cost of the replacement x-ray irradiator. Recommendations for how to work with your research community to gain their buy-in to the use of alternative technologies will be discussed. The use of comparison studies of the old and new irradiator in side-by-side comparison is needed to successfully transition to an x-ray irradiator. Once the comparison studies are completed, removal of the cesium irradiator is available for free under CIRP. What to expect when your Cesium irradiator is planned for removal will be covered

Tuesday, 6:45am - 7:45am PDT

CEL-2 Radiation Protection of the Public and the Environment

Mike Stewart

Centennial Ballroom B

Regulatory agencies have established requirements to protect the public and the environment against undue risk from radiation associated with radiological activities conducted under specified policies. This session will discuss different programmatical aspects to consider when meeting the requirements. Discussion will focus on Department of Energy (DOE) Order 458.1, Radiation Protection of the Public and Environment with comparisons to other Federal Agencies' protection requirements. Covered will be DOE objectives for the protection of the public and the environment which include; conducting radiological activities so that exposure to members of the public is maintained within the established dose limits, controlling the radiological clearance of real and personal property, ensuring that potential radiation exposures to members of the public are as low as reasonably achievable (ALARA), and providing protection of the environment from the effects of radiation and radioactive material. Topics discussed will be public dose limit, ALARA, demonstrating compliance with the public dose limit, airborne radioactive effluents, liquid discharges, radioactive waste, protection of drinking water and ground water, protection of biota, release and clearance of property, and independent verification.

Wednesday, 6:45am - 7:45am PDT

CEL-3 Establishing a Program to Produce Ac-225 with a Superconducting Linear Accelerator: Lessons Learned

Alexander Bakken

Centennial Ballroom B

Niowave is at the forefront of producing and supplying high-purity Ac-225 in the private sector. Many technical and regulatory hurdles have been overcome to obtain a first-ofa-kind license from the Nuclear Regulatory Commission to process dispersible Ra-226 for the production of Ac-225 using a superconducting linear accelerator. Cancer research in areas such as targeted alpha therapy (TAT) show immense promise with Ac-225 based drugs, however, the existing supply simply cannot match demand. In order to help fill that void, Niowave has spent several years building out radiochemical processing facilities, superconducting linear accelerators, and the surrounding infrastructure to operate a fully functional, closedloop production system. In this talk, a review of the Ra-226 and Ra-225 (Ac-225) decay chains will be presented. These decay chains possess a complex mixture of radiological hazards. There are alpha, beta, and gamma emissions spanning the range from high to low energy across all particle types, with half-lives varying from microseconds to thousands of years. Even more interesting, is that many of the predominant radiological hazards are dictated by managing a single noble gas, Rn-222, with a half-life of just 3.8 days. With this in mind, the following topics will be presented and discussed: approaches to facility planning and engineering controls, practical methods for detection and identification of contamination, containment and control of Rn-222 gas, real-time spectroscopy techniques for short-lived isotopes, and methods to accurately quantify all isotopes in the respective decay chains.

Thursday, 6:45am - 7:45am PDT

CEL-4 Managing Generally Licensed Devices

Mike Lewandowski

Centennial Ballroom B

Many commercial devices that contain radioactive material for analytical or process control have been determined to present a low hazard and are approved by a regulatory agency for distribution as a generally licensed device. This presentation will review the requirements for end users to use generally licensed devices and provide some suggestions for managing generally licensed devices under a specific license. This presentation builds on a CEL provided at the 2022 IRPA North American Regional Congress and contains additional information. Please note that this presentation is limited to generally licensed devices regulated under 10 CFR Part 31.5 or similar Agreement State regulations.

AUTHOR INDEX

Α		Boyd MA	33, 42	Conca JL	36	F	
	20	Boyer BR		Condon C	49	-	22 24 40
Adiava I		Brackett E		Connolly DA		Fagan DK	
Adjaye JAdzanu S		Braun JS		Cook SH		Fan J	
		Brockman JD		Cool DA		Faye SA	
Å efl M		Brooks AL		Corredor CE		Fedosenko G	
Agasthya GA		Brooks KP		Costello CA		Fellman A	
Ahmadi M		Buderatska V		Cullings HM		Felsot AS	
Aird T		Bugrov N		0		Ferguson H	
Akabani G		Bunn AL		D		Fisher DR	
Akhavanik H		Burn AG			40	Flannery C	
Alecksen TJ		Busch C		Dabare PR		Fournier S	
Al-Nabulsi I				Dant JT		Funamoto S	
Al Somali OY		С		Dauer L		Furuta H	38, 39
Amen MJ		•		Dauer LT			
Amurao MR		Caffrey E		Davis CC		G	
Anderson AL		Caffrey EA		Dawson RJ		Gavathas L	51
Antonio CL		Cahoon EK		DeCair SD		Gaza R	
Arendt CL		Cai B		Degteva M		Gelis AV	
Asano EA		Calabrese E		Degteva MO		Gherase MR	
Atkins M		Calderin Morales D		Degtiarenko P	36	Gill J	
Avtandilashvili M	43, 47	Calhoun G	45	Degtiarenko PV	36	Girardi DJ	
Azizova T	46	Camara Serrano JA	37	DeVol TA	35, 48	Glines WM	
		Campbell PG	37	Dewji S	36	Goans RE	
В		Camphausen K	40	Dewji SA		Golden AP	
_	45	Caracappa PF		Dietz AT			
Baggett JM		Caravaca Rodriguez J		Dinwiddie LE		Goldin EM	
Bakhanova E		Cardarelli J		Dissanayake CK		Golovanov I	
Bakken A		Castillo IA		Doenges DD		Gonzales AK	,
Bakken AC		Castro A		Domal SJ		Goodman DI	
Bak MT		Catlett KM		Donaher S		Grabarkewitz R	
Barat K		Chan A		Donaher SD		Gray J	
Barat KL		Chanock SJ		Donaher SE		Griffin KT	
Barnett JM		Chapman J		Drozdovitch V		Griggs J	
Barr CS		Chapman JA		Dryzhakov B		Grimm SL	
Barron DP		Chapple CL		Dumit S		Grimm TL	
Bazyka D	39	Charest J		Dunlop WM		Groves K	
Becker EM		Chavarria I		Dunn RP		Gudzenko N	
Beitollahi M		Chen G		Duran MD		Guin T	
Bellamy M	45	Chen LY		Dutcher EB		Gulshan Z	40
Bellamy MB	47, 48			Dutcher Eb	44	Gunther CS	37
Benevides LA	34	Chepurny M		_			
Berg RK	44	Chino Y		E		н	
Berrien W	34	Chizhov K		Eblan M	45	Haes DL	2E E0
Berrington de Gonzalez A	39	Choi WS		Eckerman EF	48	Haines DK	
Berrios M	41	Christ JF		Eckerman K		Hanson HA	
Bertelli L	43	Chu BP		Eckerman KF			
Billa B	37	Chumak V		Edwards B	32, 41	Harris	
Billa J		Chung LK		Edwards BE	50	Harris JT	
Black PK		Chung YS		Efimov AV		Harshman AM	
Blattnig SR		Clark T		Egbert SD		Hatch M	
Bliznyuk VN		Clement C		Ellis ED		Hayashi T	
Boice		Clement CH		Emery R		Hayes B	50
Boiko Z		Clemmer M	32	Enghauser M		Hayes R	
Bolch WE		Cline JM	39	Eslinger PW		Hebron-Isreal N	
Boschert K		Cochran LD	44, 49	Everett S		Held K	
Boulware CH		Coffin S	33	∟v⊄I⊄U J	43	Held KD	42
DOULWAIE CH	45	Cohon SC	10			Heo IB	38

AUTHOR INDEX

Herrold JF	46	К		Lee SY	38	Mumma M	39
Hertel NE34,		= =	10	Leggett RW		Mumma MT	
Higgins K		Kajimura J		LeGuen B			
Higley KA		Kalinowski A		Leuenberger RD		N	
Hiller M		Kalinowski AE		Lewandowski M		- -	10
Hiller MM		Kamen J		Lieng EY		Nagata JS	
Hillis JA		Kanal E		Li J		Nam HW	
Hinchcliffe B		Kapadia AJ		Limburg J		Napier B	
Hoel DG		Kara E		Litman R		Napier BA	
Hoffman TJ		Kearfott KJ		Little CA		Napier JB	
Hogue M		Kelley S		Little MP		Nell J	
Hooker J		Kellogg T		Littleton B		Newburn LL	
Ho RS		Kennings TW		Littleton BK		Newburn LN	
Houri JM		Kent AJ		Liu X		Nichols RP	
Howard SC		Khan AJ		LiY		Nimmo EA	
Hsu FY		Kidambi M		Loffredo C		Nitsch PL	
		Kim HP				Noey JD	36, 44
Hu B		Kim HS		Logan JS		North CJ	38
Huber ZF		Kim JS	37	Ludick D		Nostrand CV	37
Huckett J		Kim JW	38	Lukosi ED		Nunu GA	36
Huckett JC		Kim KH	38	Lungu A	44	Nye CG	
Huff JL		Kim KP				,	
Hugger NA	36	Kim MS		М		0	
		Kim RA		Mabuchi K	39	•	40
1		Kim SJ		MacKenzie CJ		Oakgrove JD	
Iddins CJ	39	King JN		Magnusson SM		Obiri M	
Ikenberry TA		Kirr M		Mahathy JM		Obiri MO	
Imaizumi M		Klumpp JA		Mahjan V		Olagbaju PO	
Isbell KM		Klusoň J		Maine AL		Olson JD	
Ivanova O		Kofler CB		Margot DE		Otáhal P	
Iwatschenko-Borho MA		Koomans RL		Martell PJ		Ozasa K	45
Iwatschenko-Borho MI		Kosti O		Martinčík J			
Watscrictiko Bottlo Wil		Kost J		Martinez FT		P	
1		Krage E		Martinez NE		Pagan CE	45
J		Kreek SA		Martin M		Pandit-Taskar N	
Jackson D		Krestinina LY		Masiuk S		Park JH	
Jafari ME		Kryuchkov V		Matsuda Y		Park M	
Jalbert MR		Kudo S		Matta T		Park SH	
James D	37	Kuhne WW		McBurney R		Passmore CN	
Jaramillo AM	45	Kukhta T		McComish SL		Patel ZS	
Jarrow D		Kukush A				Pattarini JM	
Jautakas L	44			McComish SM		Paulbeck CJ	
Jelsema CM	44	Kwak MW		McMahon MD		Perle SC	
Jeong HY	37	Kwan C	36	McWilliams FF		Perona RA	
Jin YH				Medich DC			
Johnson CD	34, 46	L		Meng RA		Perricelli D Peters WA	
Johnson NC	45	LaFrate PJ	34	Meza JR			
Johnson TE	39, 49	Lantz MW	34	Mieskoski R		Phatke A	
Jones C		Larivière D		Miller DW	,	Pickering JJ	
Jones DF		Larson G		Miller G		Pike SD	
Jordan D		Lavender C		Misseldine RE		Piper RK	
Jordan DW		Lee BM		Moerel F		Pompos A	
Joshi W		Lee C		Momoshima N		Potter CA	
Jr. JD		Lee H		Morris LK		Poudel D	
Jr. WS		Leek A		Mosser J		Powell BA	
Jue TM		Leek AE		Mozhayev AV		Prasad K	
JUC TIVI	40	Lee S		Mukhopadhyay S		Preston DL	
		LCC J		Mumick HS	36	Price S	38

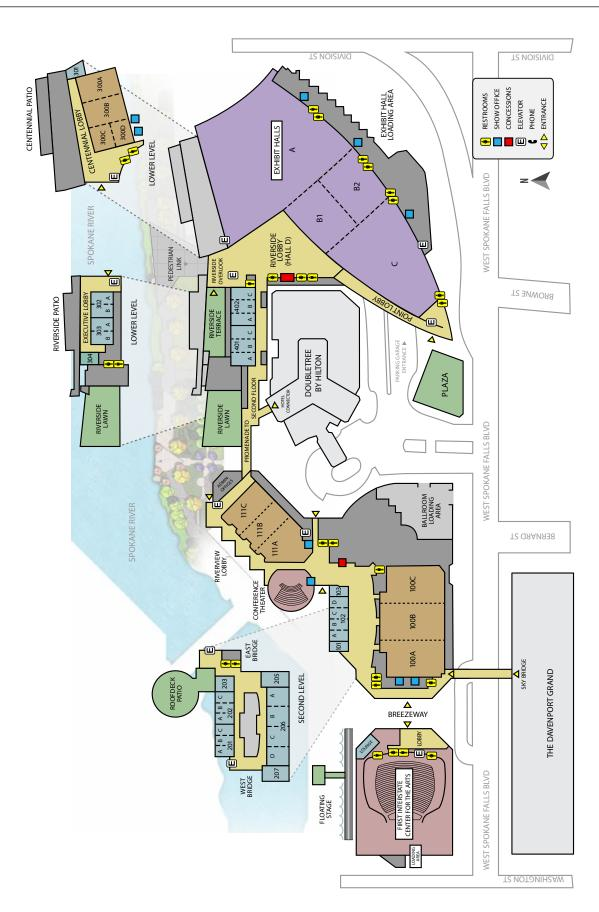
AUTHOR INDEX

Q		Shaw CG		Т		W	
Ouirk J	35	Shishkina EA		Tabatadze G	43 47	Wade MN	36
Quii		Shonka J		Talerko M		Wahlen RN	
R		Shoulders F		Tanabe O		Walsh JP	
		Silvestrini E		Tan R		Waltar AE	
Rahimi R		Simpkins A		Tapp K		Wang C	
Ramlo MJ		Simpson BC		Tarantino C		Wang J	
Ram V		Sliney D		Taylor M		Wang P	
Ranade RM		Sliney DH		Thatcher AH		Wang Y	
Rashidifard NB		Smither WW		Thinová L		Warren RW	
Ring JP		Smith JP		Thomason AM		Wattier BD	
Roadman C		Smith MA		Thomposn MS		Weerakkody TL	
Robinson MB		Snyder SF		Thompson SW		Wegge D	
Rokni S		Soares CG		Tolmachev SY		Wehmeier SK	
Root C		Soderquiest CZ		Tolstykh El		Weller ZD	
Rosenstrom A		Sokolnikov ME		Toohey RE		Werneth CM	
Rossiter MA		Song CJ		Torres MA		Whicker JW	
Rühm W		Son JH		Trager ME		Whicker RD	
Rustick JH		Sowers JT		Triventi A		White GK	
Rutherford PD		Sprenger PJ		Trombino DG		Whitman R	
Ryu GW	38	Sproull M		Trotsuk N		Wilson CA	
		Stabin MG		Tshivhase VM		Woda C	
S		Stamper LJ		10		Wojuola OB	
Sabin M	35	Stavola A		U		Wong A	
Sabol J		Štěpán V		_	40	Wright CS	
Saigusa S	38, 39	Steri V		Ulsh B			
Salame-Alfie A		Stewart CJ		Ulsh Brant		Υ	
Samuels C	48	Stewart M		Ushino T	34	-	
Samuels CE		Stockton TB				Yoo J	
Santana M		Stram DO		V		Yoo JR	31
Sato T		Strom DJ		Van den Hurk P	48	Young R	50
Schmidt JW		Stuenkel D		van der Veeke S			
Schneider TL	47	Stuenkel DO	,	Vasudevan L		Z	
Scofield PA		Sturchio GM		Veinot KG		Zhadan N	39
Sefl M		Sugarman S		Vigil JV		Zhang H	
Semkow TM		Sugarman SL		Vostrotin VV		Zhou JY	
Seo HS		Sumter KH				Zittle MJ	
		Swanborg EK	40	,			

Swanson J......51

Shankavaram U......40

SPOKANE CONVENTION CENTER FLOORPLAN





SAVE THE DATE

International Radiation Protection Association

July 7-12, 2024 • Orlando, Florida • Rosen Shingle Creek

16th International Congress "Harmonization of Radiation Protection Principals"


SAVE THE DATE

Health Physics Society Annual Meeting & Exhibition

23-27 July 2023 • National Harbor, MD

Join us at the Gaylord National Harbor Resort and Convention Center for five days of education, networking, and professional development.





the HPS Ask the Experts and the ANS Rapid Response Taskforce are partnering to monitor the radiological and nuclear situation in warbesieged Ukraine and are ready to answer media inquiries.

Join ANS for just \$99

Visit ans.org/join and use code EST99 (Established Members) or YM99 (Young Members). Students can join for only \$35. Valid for new members only. Discount expires 8/31/22.

Don't miss this upcoming ANS meeting!

14th International Conference on Radiation Shielding and 21st Topical Meeting of the Radiation Protection and Shielding Division ICRS 14/RPSD 2022 September 25-29 Seattle, WA

Check out the July issue included in your HPS Annual Meeting registration bag—featuring a spotlight on "low-dose radiation" on pages 12-15.

NuclearNewswire

Your daily resource to keep up-to-date with developments impacting the worldwide nuclear community: www.ans.org/news.

Radwaste Solutions

Provides expanded coverage of the decommissioning. environmental restoration, and waste management sectors.

Promote your capabilities to our global network of more than 40,000 members and subscribers by placing print or digital ads in our publications and website.

For more information visit ans.org/advertise.











Trusted Reliability from 3 ISO 17025 Accredited Laboratories

Complete Range of NIST Traceable Reference Sources and Solutions

- Alpha, Beta and Gamma Wide Area Reference Sources
- Geometry Reference Sources Marinelli Beaker, Charcoal Cartridges, Filter etc.
- Customized Sources for All Applications
- Proficiency Test Samples
- Mixed Fission Product Materials and Standards

NEW

- Low Background Environmental Matrix (Olivine)
- Xe-127 available again as Pressurized and Unpressurized Gas Standards
- Automess Teletector 6112AD
- Beta Secondary Standard 2 Upgrade
- New Production Line for Anodized Alpha/Beta Calibration Sources at E&Z Analytics in Atlanta

For more information, please contact:

Ph: 404 352 8677 F: 404 352 2837

E: isotrakUSA@ezag.com

W: www.ezag.com

